

# ECCMID SCY-078 Scientific Data Presentation Conference Call

April 25, 2017 4:05pm ET

### Forward-Looking Statements

Certain statements regarding SCYNEXIS, Inc. (the "Company") made in this presentation constitute forward-looking statements, including, but not limited to, statements regarding our business strategies and goals, plans and prospects, market size, adoption rate, potential revenue, clinical validity and utility, growth opportunities, future products and product pipeline. Forward-looking statements are subject to risks and uncertainties that could cause actual results to differ materially from our expectations. These risk and uncertainties include, but are not limited to: our ability to successfully develop SCY-078, including our ability to obtain FDA approval for SCY-078; the expected costs of studies and when they will begin; and our reliance on third parties to conduct our clinical studies. Forward-looking statements may be identified by the use of the words "anticipates," "expects," "intends," "plans," "could," "should," "would," "may," "will," "believes," "estimates," "potential," or "continue" and variations or similar expressions. These statements are based upon the current expectations and beliefs of management and are subject to certain risks and uncertainties that could cause actual results to differ materially from those described in the forward-looking statements. These risks and uncertainties include, but are not limited to, risks and uncertainties discussed in the Company's most recent reports filed with the Securities and Exchange Commission ("SEC") including under the caption "Risks Factors" in the Company's annual report on Form 10-K, which factors are incorporated herein by reference. Readers are cautioned not to place undue reliance on any of these forward-looking statements. The Company undertakes no obligation to update any of these forward-looking statements to reflect events or circumstances after the date of this presentation, or to reflect actual outcomes.



### Agenda

Objectives and Introductions

Marco Taglietti, M.D.

ECCMID SCY-078 In Vitro Data

Mahmoud Ghannoum Ph.D.

ECCMID SCY-078 Clinical Data

Oliver Cornely, M.D.

Summary

David Angulo, M.D.

**Q&A Session** 



### Objectives

- To provide an update on recent R&D data presented at ECCMID 2017 in Vienna, Austria
  - Eight SCY-078 presentations
    - SCY-078 demonstrating activity against emerging global health threat, Candida auris
    - *In vitro* combination of SCY-078 and azoles and Amphotericin B, demonstrating synergy against *Aspergillus* spp.
    - SCY-078 activity against Candida spp. and Candida in biofilm
    - Clinical efficacy of oral SCY-078 in Invasive Candidiasis and Vulvovaginal Candidiasis
    - Two Drug-Drug Interactions demonstrating SCY-078 minimal interactions




### Introductions

- Mahmoud Ghannoum, Ph.D.
  - Professor and Director of the Center for Medical Mycology at Case Western Reserve University and University Hospitals Cleveland Medical Center, Cleveland, OH, USA
  - To discuss SCY-078 in vitro data presented at ECCMID
- Oliver Cornely, M.D.
  - Professor of Internal Medicine and Medical Director, Clinical Trials Center Cologne, University of Cologne, Cologne, Germany
  - To discuss SCY-078 clinical data presented at ECCMID
- David Angulo, M.D.
  - Chief Medical Officer, SCYNEXIS, Inc.
  - To provide an ECCMID SCY-078 summary







ECCMID SCY-078

In Vitro Presentations

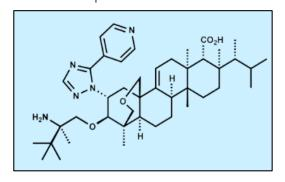
Mahmoud Ghannoum, Ph.D.

# The emerging *Candida auris*: antifungal activity of SCY-078, a novel glucan synthesis inhibitor, on growth morphology and biofilm formation

E Larkin, C Hager, J Chandra, PK Mukherjee, M Retuerto, I Salem, L Long, N Isham, L Kovanda, K Borroto-Esoda, S Wring, D Angulo and MA Ghannoum.

- Candida auris is an emerging MDR yeast species
- It causes invasive infections with high mortality
- It has reduced susceptibility to the three major classes of available antifungals (azoles, polyenes, and echinocandins)
- Infections have been found globally
- SCY-078 is a novel IV/oral semi-synthetic triterpenoid antifungal weighing 730 Da
- MOA- inhibition of Beta 1,3 D glucan synthase inhibition; its binding properties are different than echinocandins

Triterpenoid-SCY-078



Caspofungin

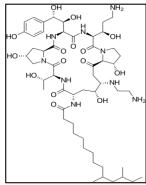


Figure 1. SCY-078 chemical structure versus Caspofungin

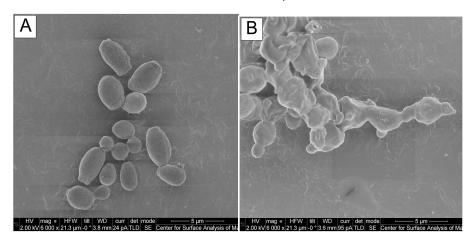
MIC values for SCY-078 and antifungal comparators against a panel of *C. auris* clinical isolates (n=16)

	MIC (μg/mL)										
	SCY-078	AFG	MFG	CAS	5FC	FLU	ISA	ITC	POS	VRC	AMB
Range	0.5-2	0.125-0.25	0.25-2	0.25-1	0.5-1	1->64	0.004-0.25	<0.063-1	0.25-1	<0.063-1	0.5-8
MIC <sub>50</sub>	1	0.125	1	0.5	0.5	16	0.063	0.5	0.25	0.5	2
MIC <sub>90</sub>	1	0.25	1	1	1	>64	0.125	1	0.5	1	4




# The emerging *Candida auris*: antifungal activity of SCY-078, a novel glucan synthesis inhibitor, on growth morphology and biofilm formation

SCY-078 demonstrated potent in vitro activity against Candida auris



**Figure 3**. Scanning electron micrograph of *C. auris* treated with: (A) no drug (control) and (B) SCY-078, at 1X MIC (0.5 mg/L)



**Figure 4.** Confocal scanning laser microscopy analyses of the effect of SCY-078 on biofilms formed by *C. auris* exposed to: (A, B) no drug (control) and (C, D) SCY-078, at 4 mg/L

#### **CONCLUSIONS**

- SCY-078 had potent antifungal activity against C. *auris*, with a susceptibility profile similar to that of echinocandins and activity against C. *auris* biofilm
- SCY-078, the first orally bioavailable 1,3-β-D-glucan synthase inhibitor, could be an important addition to the armamentarium against this MDR pathogen.



# Evaluation of the antifungal activity of SCY-078 in combination with other antifungals against *Aspergillus* strains

Lisa Long, BA 1; Emily L. Larkin, BA 1; Katyna Borroto-Esoda, PhD 2; Steve Wring, PhD 2; David Angulo, MD 2; and Mahmoud A. Ghannoum, Ph.D.

SCY-078 is synergistic in combination with an Azoles or Amphotericin B and may provide a new therapeutic approach to treatment of *Aspergillus* infections

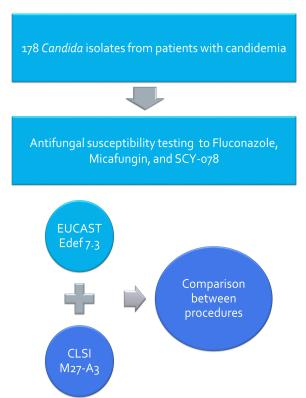
Table 1. MIC values (µg/mL) alone & in combination for SCY-078 with other antifungal agents against A. fumigatus (test performed in duplicate, representative value displayed)

	SCY-078 with Isavuconazole (ISA)				SCY-078 with Voriconazole (VRC)				SCY-078 with Amphotericin B (AmB)									
		IIC one		IC nbo	FICI	ion*	1	IC one		IC nbo	FICI	ion*	l	IIC one	M Con	IC nbo	FICI	ion*
Strain	SCY- 078	ISA	SCY- 078	ISA	SCY- 078 + ISA	Interpretation*	SCY- 078	VRC	SCY- 078	VRC	SCY- 078 + VRC	Interpretation*	SCY- 078	AmB	SCY- 078	AmB	SCY- 078 + AmB	Interpretation*
WT 20438	4	1	0.016	0.5	0.50	SY	4	1	0.125	0.25	0.27	SY	4	4	0.016	0.5	0.13	SY
WT 28378	4	1	0.125	0.25	0.28	SY	4	0.25	0.5	0.16	0.19	SY	4	2	0.016	0.5	0.25	SY
WT 28382	4	1	0.063	0.25	0.27	SY	8	0.5	0.5	0.125	0.31	SY	4	4	0.016	1	0.25	SY
WT 28401	4	1	0.25	0.25	0.31	SY	8	2	0.25	0.5	0.28	SY	4	4	0.016	1	0.25	SY
Azole-R 28383	4	>8	0.063	>8	1.02	AD	8	>16	0.031	>16	1.00	AD	4	2	0.125	2	1.03	AD
Azole-R 28500	4	>8	0.125	>8	1.03	AD	4	>16	1	>16	1.25	AD	4	4	0.016	1	0.25	SY

## Activity of SCY-078 against *Candida* spp. obtained by EUCAST and CLSI procedures

L.J. Marcos-Zambrano<sup>1,2</sup>, M Gómez-Perosanz<sup>1,2</sup>, P. Escribano<sup>1,2,3</sup>, E. Bouza<sup>1,2,3,4</sup>, J. Guinea<sup>1,2,3,4</sup>

We studied the antifungal activity of SCY-078 (an orally bioavailable 1,3-beta-D-glucan synthesis inhibitor), micafungin and fluconazole against 178 yeasts isolates causing fungemia in patients recently admitted to Gregorio Marañón hospital in Madrid, Spain, from Jan 2014 to Dec 2015.



	Fluconazole		Micafungin		SCY-078	
CLSI M27-A3	CLSI	EUCAST	CLSI	EUCAST	CLSI	EUCAST
C. albicans (55)	0.178	0.273	0.008	0.016	0.029	0.065
C. parapsilosis (33)	0.422	0.5	0.458	0.656	0.206	0.266
C. glabrata (31)	2.287	7.153	0.011	0.030	0.168	0.365
C. tropicalis (8)	0.25	0.353	0.035	0.051	0.066	0.353
C. krusei (12)	10.07	22.627	0.051	0.06	0.395	0.445
Other Candida spp. (26)	1.026	1.205	0.036	0.053	0.369	0.556
Non-Candida (13)	10.886	20.88	9.33	11.61	4.66	7.19
FLC-R <i>Candida</i> isolates (24)	19.5	24.6	0.043	0.049	0.291	0.423
fks-mutant Candida isolates (9)	0.925	1.714	0.169	0.734	0.338	0.793

#### **CONCLUSIONS**

- SCY-078 is a promising drug with high in vitro antifungal activity against Candida and other yeast isolates causing fungemia
- CLSI and EUCAST standard procedures were comparable and suitable for antifungal susceptibility testing of this compound

# The Novel Oral Glucan Synthase Inhibitor, SCY-078 shows in vitro activity against Candida spp. Biofilm

L.J. Marcos-Zambrano, M Gómez-Perosanz, P. Escribano, E. Bouza, J. Guinea

We studied the antifungal activity of SCY-078 and micafungin against the sessile forms of 178 Candida and non-Candida isolates causing fungemia in patients recently admitted to a large European hospital in Madrid, Spain

#### **ISOLATES**

C. albicans n= 55
C. parapsilosis n= 33
C. glabrata n=31
C. tropicalis n= 8
C. krusei n=12
Candida spp. n=26
Non-Candida yeasts
n=13
Fluconazole
resistant isolates
n= 24
Echinocandin
resistant isolates
n= 9

susceptibility to micafungin and SCY-078 by XTT

etermination of sessile MIC

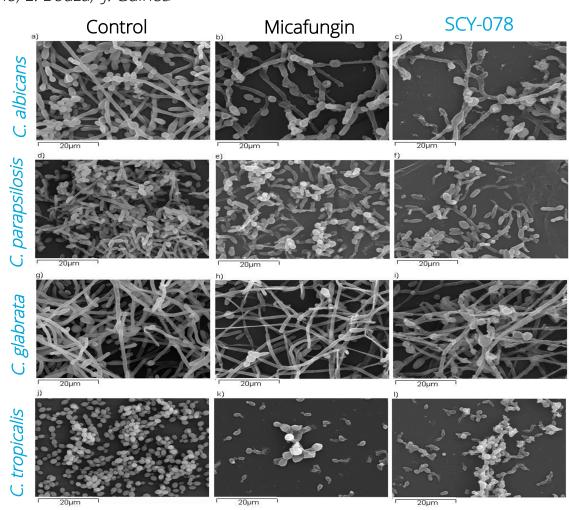
(SMIC<sub>80</sub>) as 80% reduction of metabolic activity in comparison with untreated Scanning electron microscopy of 4 randomly chosen isolates.

C. albicans n=1

C. parapsilosis n=1

C. glabrata n=1

C. tropicalis n=1



#### **CONCLUSION**

Our study showed that SCY-078 has a high in vitro activity against Candida invasive isolates in sessile forms (biofilms) comparable to micafungin





ECCMID SCY-078
Clinical Presentations
Oliver Cornely, M.D.

### SCY-078: Phase 2 Study in Invasive Candidiasis

A Prospective, Phase 2, Multicenter, Open-Label, Randomized, Comparative Study to Estimate the Safety, Tolerability, Pharmacokinetics, and Efficacy of Oral SCY-078 vs. Standard-of-Care Following Initial Intravenous Echinocandin Therapy in the Treatment of Invasive Candidiasis (including Candidemia) in Hospitalized Nonneutropenic Adults (Mycoses Study Group 010)

#### P. Pappas, University of Alabama at Birmingham

J. Pullman, Mercury Street Medical at Butte, MT

G. Thompson, University of California-Davis at Sacramento, CA

W. Powderly, A. Spec Washington University School of Medicine at San Louis, MO

E. Tobin, Albany Medical Center at Albany, NY

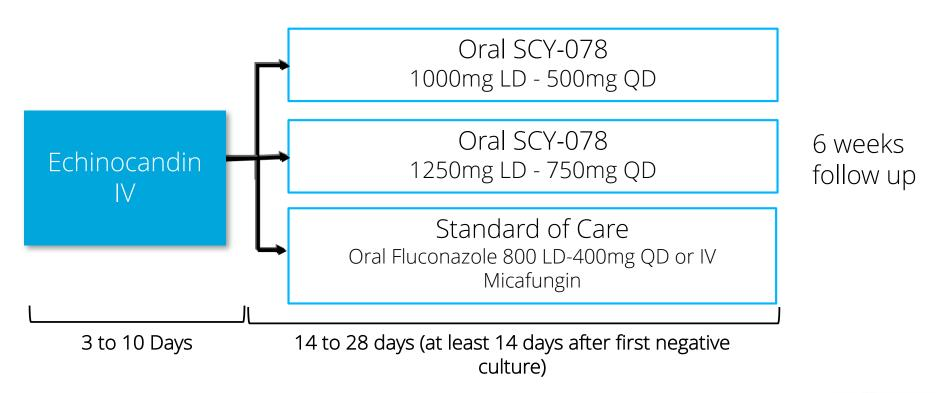
J. Vazquez, Georgia Regents University at Augusta, GA

S. Wring, D.Angulo , S. Helou Scynexis, Inc. USA and the Investigators of the Mycoses Study Group



### SCY-078: Study 202 Invasive Candidiasis

- Primary Endpoints
  - Pharmacokinetics: Orally administered 750mg/day estimated to achieve the target exposure in ~ 85% of the IC population at steady state.
  - Safety, Tolerability
- Secondary Endpoints
  - Efficacy at end of antifungal therapy and relapse rates during follow up





# SCY-078: Study 202 Invasive Candidiasis - Results

Global Response ITT		SCY-078 500 mg N = 7 n (%)	SCY-078 750 mg N = 7 n (%)	Fluconazole 400 mg N =7 n (%)	Micafungin 100 mg N=1 n (%)
	Favorable	5 (71.4)	6 (85.7)	5 (71.4)	1 (100)
of ent	Unfavorable	2	1	2	
End of Treatment	Reasons for unfavorable	<ul> <li>Never received study drug</li> <li>Discontinued due to a not drug related AE</li> </ul>	<ul> <li>Withdraw consent after 1 dose</li> </ul>	<ul> <li>Died - abdominal sepsis</li> <li>Discontinued - new + culture</li> </ul>	
End of Follow up	Relapse*	1 New positive blood culture during the 2 week FU period	0	0	

<sup>\*</sup> No imputation - Approximately 50% of the patients were "lost to follow up" before end of study.



# SCY-078: Study 202 Invasive Candidiasis - Results

SCY-078 achieved target AUC at 1250mg loading dose, 750 mg maintenance dose

1250 mg (1st day), 750 mg (maintenance dose)

Probability of AUC <sub>0-24</sub> >= 15.4 uM*hr (%)	Median AUC <sub>0-24</sub>	90% PI of AUC <sub>0-24</sub>
84.46	27.06	10.42 – 64.27



## SCY-078: Phase 2 Vulvovaginal Candidiasis Study Results

A multicenter, randomized, evaluator-blinded, active-controlled study to evaluate the safety and efficacy of oral SCY-078 in subjects with moderate to severe vulvovaginal candidiasis

M. Roman, MD; C. Hernandez, MD; D. Blanco, MD; G Obrycki, S. Helou MD D. Angulo: MD

Efficacy Evaluation at Day 24 (per Protocol Population)								
N Rates %	SCY-078 (3-Days) (n= 24)	SCY-078 (5-Days) (n= 26)	SCY-078 (Combined) (n= 50)	Fluconazole (n= 20)	% Δ SCY-078 (combined) vs. Fluconazole			
Clinical Cure	19 <i>79.2%</i>	19 <i>73.1%</i>	38 <i>76%</i>	13 <i>65%</i>	11%			
Clinical Cure Updated FDA Definition	17 70.8%	18 <i>69.2%</i>	35 <i>70%</i>	11 55%	15%			
Efficacy Evaluation at Month 4								
Recurrences Requiring Antifungal Therapy	1 <i>4.2%</i>	1 <i>3.8%</i>	2 4%	3 15%	-11%			



#P1738

#P1713

# SCY-078 showed no clinically meaningful effects on Tacrolimus or Rosiglitazone

Angulo David, Murphy Gail, Atiee George, Corr Christy, Willett Michael, Wring Steve

#### #P1713- PK Rosiglitazone Co-administered with SCY-078 vs. Rosiglitazone Alone

Treatment	AUC <sub>0-Inf</sub> (h*nM) <sup>a</sup>	C <sub>max</sub> (nM) <sup>a</sup>	T <sub>max</sub> (h) <sup>b</sup>
Test (Rosiglitazone + SCY-078)	1451	235.1	1.0
Reference (Rosiglitazone Alone)	1461	295.6	0.53
GMR <sup>c</sup> Test/Reference (90% CI)	0.99 (0.90, 1.10)	0.80 (0.70, 0.90)	

<sup>&</sup>lt;sup>a</sup>LS Geometric Mean and its 95% CI were calculated based on linear model: log(PK Result)=Sequence of Treatment.; <sup>b</sup>Median (Min-Max).;

#### #P1738- PK Tacrolimus Co-administered with SCY-078 vs. Tacrolimus Alone

Treatment	AUC <sub>0-inf</sub> (ng•h/mL)ª	AUC <sub>0-24hr</sub> (ng•h/mL) <sup>a</sup>	C <sub>max</sub> (ng/mL) <sup>a</sup>	T <sub>max</sub> (h) <sup>b</sup>
Test (Tacrolimus + SCY-078)	116.9	63.22	8.29	2.0
Reference (Tacrolimus Alone)	82.50	46.16	8.03	2.0
GMR <sup>d</sup>	1.42 (1.25, 1.61)	1.37 (1.21, 1.56)	1.03 (0.89, 1.20)	

<sup>&</sup>lt;sup>a</sup> LS geometric Mean and its 95% CI were calculated based on linear mixed effects model: (log PK Result)= treatment + subject



<sup>&</sup>lt;sup>c</sup>Geometric Means Ratio, GMR

<sup>&</sup>lt;sup>b</sup> Median (Min - Max).

<sup>&</sup>lt;sup>c</sup> GMR = Geometric Means Ratio, GMR Test/Reference (90% CI).





ECCMID SCY-078
Summary
David Angulo M.D.

### ECCMID SCY-078 Summary

- ✓ SCY-078 demonstrating activity against emerging global health threat, *Candida auris*
- ✓ *In vitro* combination of SCY-078 and azoles and Amphotericin B, demonstrating synergy against *Aspergillus* spp.
- ✓ SCY-078 activity against *Candida* spp. and *Candida* in biofilm
- ✓ Evidence of anti-*Candida* activity of oral SCY-078 in Invasive Candidiasis and Vulvovaginal Candidiasis
- ✓ Two Drug-Drug Interaction studies showing SCY-078's minimal interactions





Thank You Q&A