

A Diversified African-Focused E&P Business



Profitably And Sustainably Growing Value







Safe Harbor Statements

Forward Looking Statements

This presentation includes "forward-looking statements" within the meaning of Section 27A of the Securities Act of 1933, as amended (the "Securities Exchange Act of 1934, as amended, which are intended to be covered by the safe harbors created by those laws and other applicable laws and "forward-looking information" within the meaning of applicable Canadian securities laws. Where a forward-looking statement expresses or implies an expectation or belief as to future events or results, such expectation or belief is expressed in good faith and believed to have a reasonable basis. All statements other than statements of historical fact may be forward-looking statements. The words "anticipate," "estimate," "expect," "intend," "forecast," "outlook," "aim," "target," "will," "could," "should," "may," "likely," "plan" and "probably" or similar words may identify forward-looking statements, but the absence of these words does not mean that a statement is not forward-looking statements in this press release include, but are not limited to, statements relating to (i) VAALCO's ability to realize the anticipated benefits and synergies expected from the acquisition of TransGlobe; (ii) estimates of future drilling, production, sales and costs of crude oil, natural gas liquids; (iii) estimates of future cost reductions, synergies, including pre-tax synergies, savings and efficiencies; (iv) expectations regarding VAALCO's ability to effectively integrate assets and properties it acquired as a result of the acquisition of TransGlobe into its operations; (v) the amount and timing of stock buybacks, if any, under the VAALCO's Stock Buyback Program and VAALCO's Buyback Program and VAALCO's operations, project pipeline and investments, and schedule and anticipated benefits to be derived therefrom; (vii) expectations of future acquisitions, investments of stockholders; (ix) expectations of future equity and enterprise value; (xi) expectations of the continued listing of VAALCO's ability to finalize documents and effectively execute t

Such forward-looking statements are subject to risks, uncertainties and other factors, which could cause actual results to differ materially from future results expressed, projected or implied by the forward-looking statements. These risks and uncertainties include, but are not limited to: risks relating to any unforeseen liabilities of VAALCO or TransGlobe; declines in oil or natural gas prices; the level of success in exploration, development and production activities; adverse weather conditions that may negatively impact development or production activities; the right of host governments in countries where we operate to expropriate property and terminate contracts (including the Egypt PSC, Etame PSC and the Block P PSC) for reasons of public interest, subject to reasonable compensation, determinable by the respective government in its discretion; the final terms of the agreements pertaining to Block P in Equatorial Guinea, which remain under negotiation; the timing and costs of exploration and development expenditures; inaccuracies of reserve estimates or assumptions underlying them; revisions to reserve estimates as a result of changes in commodity prices; impacts to financial statements as a result of impairment write-downs; the ability to generate cash flows that, along with cash on hand, will be sufficient to support operations and cash requirements; the ability to attract capital or obtain debt financing arrangements; currency exchange rates and regulations; actions by joint venture co-owners; hedging decisions, including whether or not to enter into derivative financial instruments; international, federal and state initiatives relating to the regulation of hydraulic fracturing; failure of assets to yield oil or gas in commercially viable quantities; uninsured losses resulting from oil and gas operations; inability to access oil and gas markets due to market conditions or operational impediments; the impact and costs of compliance with laws and regulations governing oil and gas operations; the ability t

Dividends beyond the third quarter of 2023 have not yet been approved or declared by the Board. The declaration and payment of future dividends and the terms of share buybacks remains at the discretion of the Board and will be determined based on VAALCO's financial results, balance sheet strength, cash and liquidity requirements, future prospects, crude oil and natural gas prices, and other factors deemed relevant by the Board. The Board reserves all powers related to the declaration and payment of dividends and the terms of share buybacks. Consequently, in determining the dividend to be declared and paid on VAALCO common stock or the terms of share buybacks, the Board may revise or terminate the payment level or buyback terms at any time without prior notice.

Oil and Gas Reserves

Estimates of reserves provided in this presentation are estimates only and there is no guarantee that forecast price and cost assumptions applied by NSAI, GLI or by VAALCO in evaluating its reserves will be attained and variances could be material. References to thickness of oil pay or of a formation where evidence of hydrocarbons have been encountered is not necessarily an indicator that hydrocarbons will be recoverable in commercial quantities or in any estimated volume. Well test results should be considered as preliminary and not necessarily indicative of long-term performance or of ultimate recovery. Well log interpretations indicating oil accumulations are not necessarily indicative of future production or ultimate recovery.

The SEC permits oil and gas companies, in their filings with the SEC, to disclose only proved, probable and possible reserves. VAALCO uses terms in this presentation, such as "2P" and "2P WI CPR reserves," and similar terms or other descriptions of volumes of reserves potentially recoverable that the SEC's guidelines strictly prohibit VAALCO from including in filings with the SEC. These terms refer to VAALCO's proved plus probable estimates of unbooked hydrocarbon quantities, as reported by Netherland, Sewell & Associates, Inc. ("NSAI") and GLJ Petroleum Consultants Ltd. ("GLJ"), that may be potentially added in accordance with the 2018 Petroleum Resources Management System approved by the Society of Petroleum Engineers. These estimates are by their nature more speculative than estimates of proved and probable reserves prepared in accordance with the SEC's definitions and accordance with the SEC's definitions and accordance with the SEC's definitions and accordance with the secretary and similar terms or other descriptions. These estimates are by their nature more speculative than estimates of proved and probable reserves prepared in accordance with the SEC's definitions and accordance with the 2018 Petroleum Resources Management System approved by the Society of Petroleum Engineers. These estimates of proved and probable reserves prepared in accordance with the SEC's definitions and accordance with the 2018 Petroleum Resources Management System approved by the Society of Petroleum Engineers. These estimates of proved and provable reserves that may be ultimately recovered from VAALCO's descriptions. These estimates of proved and provable reserves are subject to substantially greater risk of being actually realized. Actual quantities of reserves that may be ultimately recovered from VAALCO's production constraints, processing costs, regulatory approvals, negative revisions to reserve esti

Non-GAAP Financial Measures

Certain financial information in this presentation is presented on a non-GAAP basis. Please refer to the reconciliations included in this presentation under "Appendix" for the most directly comparable GAAP financial measures.

Adjusted EBITDAX is a supplemental non-GAAP financial measure used by VAALCO's management and by external users of the VAALCO's financial statements, such as industry analysts, lenders, rating agencies, investors and others who follow the industry, as an indicator of VAALCO's management and by external users of the VAALCO's financial statements, such as industry analysts, lenders, rating agencies, investors and others who follow the industry, as an indicator of VAALCO's management and by external users of the VAALCO's management and specific investors and others who follow the industry, as an indicator of VAALCO's management and by external users of the VAALCO's man

Adjusted EBITDAX have significant limitations, including that they do not reflect the VAALCO's cash requirements for capital expenditures, contractual commitments, working capital or debt service. Adjusted EBITDAX should not be considered as a substitute for net income (loss), operating income (loss), cash flows from operating activities or any other measure of financial performance or liquidity presented in accordance with GAAP. Adjusted EBITDAX exclude some, but not all, items that affect net income (loss) and operating income (loss) and these measures may vary among other companies. Therefore, the VAALCO's Adjusted EBITDAX may not be comparable to similarly titled measures used by other companies.

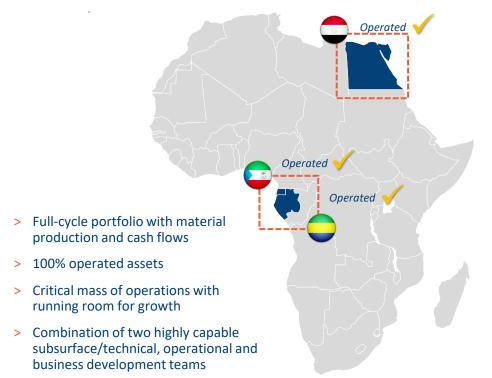
Management uses Free Cash Flow (Available For Equityholders) to evaluate funds that may be available for distribution to stockholders and believes the measure is useful to investors because it eliminates the impact of property and equipment expenditures, finance lease costs and deferred financing costs from period to period. Management also believes this non-GAAP measure is useful to investors to evaluate and compare the Company's financial position across periods. Free Cash Flow (Available For Equityholders) is a non-GAAP financial measure and as used herein represents cashflows from operating activities after discontinued operations, with add-backs for property and equipment expenditures, finance lease costs and deferred financing costs. Free Cash Flow (Available For Equityholders) is a supplemental non-GAAP financial measure used by VAALCO's management and by external users of the Company's financial statements, such as industry analysts, lenders, rating agencies, investors and others who follow the industry, as an indicator of the Company's ability to pursue objectives beyond ordinary course operations and funding capital expenditures.

Free Cash Flow (Available For Equityholders) has significant limitations, including that it does not represent residual cash flows available for discretionary purposes and should not be used as a substitute for cash flow measures prepared in accordance with GAAP. Free Cash Flow (Available For Equityholders) should not be considered as a substitute for cashflows from operating activities before discontinued operations or any other liquidity measure presented in accordance with GAAP. Free Cash Flow (Available For Equityholders) may not be comparable to similarly titled measures used by other companies.

A Diversified African-Focused E&P

Complementary businesses coming together to create a stronger, Pan-African entity

A Growing, Diversified Footprint in Africa





Supported by High-Quality Canadian Acreage



- > Majority operated assets
- Significant near-term growth potential through large drilling inventory
- Highly cash generative in current price environment
- > High-quality technical team supporting the wider business
- North American drilling, completion and unconventionals technologies with applications across broader portfolio

Building Scale and Diversification With an Operated, Full-cycle, Low-risk, High Return Portfolio

Net Revenue Interest ("NRI") share of volumes on a working interest basis, after deduction of royalty.

In February of 2023, the Company acquired an additional 14.1% participating interest, increasing VAALCO's participating interest in the Block to 60.0%

Accelerating Shareholder Returns and Value Growth

A world-class African-focused E&P supporting sustainable shareholder returns and growth



Building a diversified, Africanfocused E&P with meaningful upside

Complementary asset base spanning Gabon, Egypt, Equatorial Guinea and Canada, diversifying production and revenue



Material reserves and production with a high-quality inventory of multi-year investment options

Significant 1P and 2P (NRI) reserve base with upside associated with Equatorial Guinea



Robust net cash balance sheet providing a strong foundation for meaningful shareholder returns

Significant cash distribution announced for 2023: ~US\$0.25/share 2023 dividend and up to \$30 mm share buyback program continuing into 2023



Enlarged scale enhances investment proposition for the global capital markets

Increased scale and profile promotes enhanced market visibility and uplift in trading liquidity



Step change in production and cash flows support sustainable returns and growth

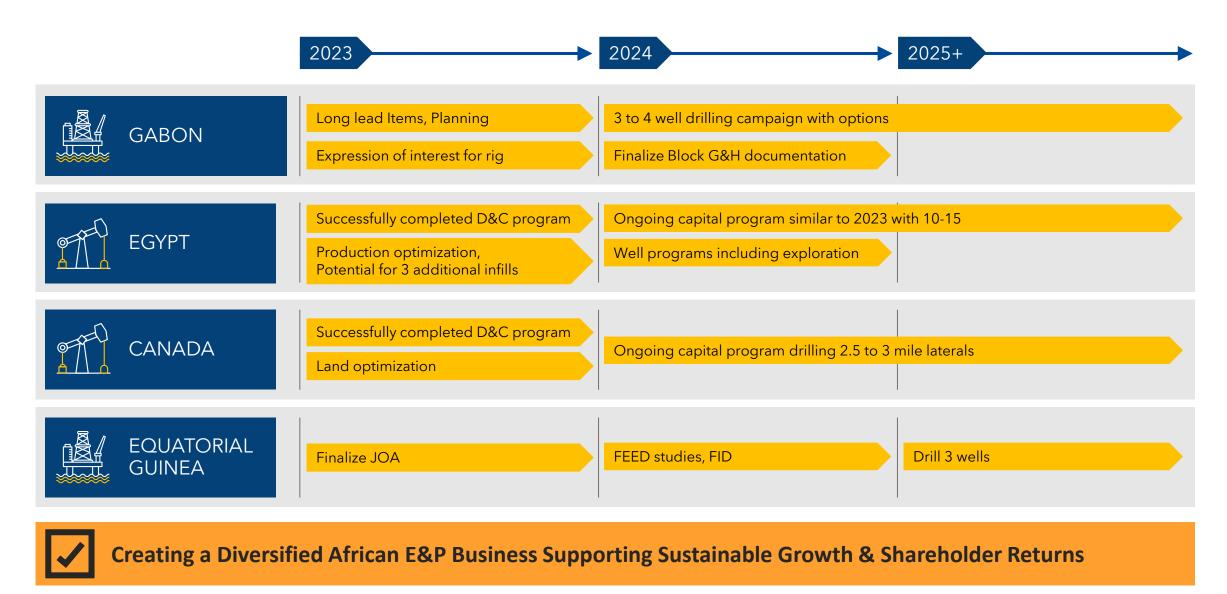
Near doubling of production and recognized material synergies supporting significant cash generation for shareholder returns and growth investment



Proven team with an established track record of value creation

Strong record of value creation and returns, coupled with returning value to shareholders, enhances investment thesis

Key Asset Milestones and Catalysts



Adding Future Value Through Synergies



Unlocking additional value through cost reductions and operational optimization through the use of best practices



Medium-Term Cost Synergies

Immediate Cost Synergies

Within 6 months post closing



Cancel TransGlobe's listings on TSX, Nasdaq, AIM



Reduce Board and Executive positions



Consolidation of advisors



Extract cost savings in service contracts across the business given combined scale



Annualized estimated savings

US\$3-5 million

18-24 months post closing



Automation, digitalization and process led back office efficiencies



Supply chain led contracting efficiencies on drilling and capital projects

Annualized estimated savings

US\$2-4 million



Operational Synergies



Combination enhances engineering and reservoir expertise, including onshore and offshore operations and development



Expands fracing knowledge and potential operational applications



Combined Company Could Capture Cost Synergies of up to US\$30 to US\$50 Million Through 2030 That Would Otherwise not be Possible on a Standalone Basis

Recent Highlights

Captured meaningful synergies on TGA combination in H1 2023 v H1 2022



Reduction in combined G&A of ~ \$13 mm YTD 2023 vs. YTD 2022

Highly successful 2023 drilling program in Egypt and Canada nearly complete



Production exceeding expectations, costs lower than forecasted

Increased FY production guidance 7%, raising guidance in all production areas



Lowering FY 2023 Capital Guidance by \$10 million at midpoint

Protecting FCF¹ for Shareholders



Distributed 128% of FCF in 1H 2023 to Shareholders





Operating Efficiently, Increasing Production, Lowering Capital and Capturing Synergies Driving Cash Flow Growth

Q2 2023 KEY METRICS



	Q2 2023	Change ¹
Reported Production (Avg. WI Daily Production Volumes)	24,863 BOEPD	7%
Adjusted EBITDAX ²	\$65.3 million	37%
Adjusted Earnings per diluted share ²	11 cents	63%
Diluted Earnings per share	6 cents	100%
Cash flow from operations	\$35.6 million	-15%
Cash Capital Investment	\$27.1 million	-2%
Free Cash Flow (Available for Equity holders) ²	\$6.7 million	-47%
Shareholder Return (Dividend and buyback)	\$12.7 million	5%



Strong Quarterly Production and Sales Growth Drove Adjusted EBITDAX Higher

^{1) %} Change from Q1 2023 to Q2 2023

²⁾ Adjusted EBITDAX, Free Cash Flow and Adjusted Earnings Per Diluted Share are Non-GAAP financial measures and are described and reconciled to the closest GAAP measure in the Appendix

Gabon: Etame Offshore License

Production from multiple reservoirs, wells and platforms, with recovery factors ~50%

VAALCO

Sinopec (Addax)

PetroEnergy

58.8% WI⁽¹⁾

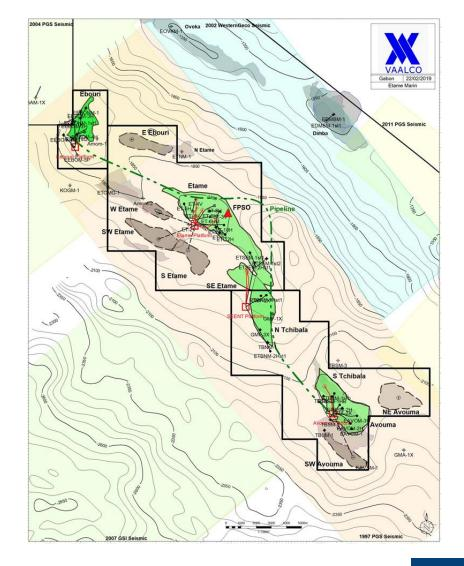
31.4% WI

2.3% WI

Operator

Asset Overview

- > Operator of Etame licences in Gabon with 63.6%⁽¹⁾ participating interest
- > Located in prolific South Gabon basin in shallow water (~85m)
- > 46,300 gross acres; 27,200 net acres
- > Significant production potential:
 - Produced ~134 gross mmbbl to date
 - Production grown from 4,853 NRI bbl/d in FY'20 to ~8,900 NRI bbl/d Q2'23
 - Stringent 1P reserves assumes no licence extension (2028), full abandonment expenditures (two subsequent 5-year extension options available post 2028)
- > 1P reserves (NRI) of 10.2 mmboe⁽²⁾
- > Numerous undrilled opportunities at moderate drilling depths (1,800m to 2,900m TVD) into known reservoirs



Gabon working interest is net of Tullow carried interest, participating interest would be 63.6% and Net Revenue Interest (NRI) includes deductions for the Gabonese national government and Tullow carried interest (51.2%)

Gabon Update

Production Optimization

Asset Highlights

- Production at the high end of Q2 guidance range and only down
 2% sequentially, despite no drilling campaign in 2023
- Strong operational production uptime and optimization efforts, offsetting decline
 - Achieved ~97% production uptime in first half of 2023
 - Focus on back pressures post FPSO change out optimizing field process and production capabilities
- Capital program in 2023 focused on maintenance capex and long lead items for 2024/2025 drilling campaign
- Increasing 2023 production guidance due to strong base performance

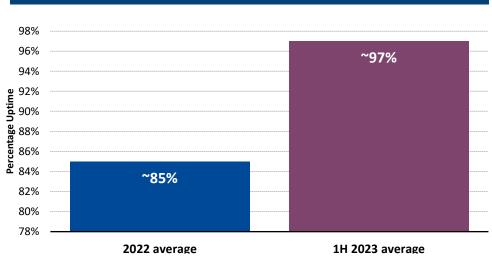
2Q 2023 Asset Stats



10,262 BOEPDWI Production



Operational Production Uptime





Maintaining Strong Production and Planning for 2024/2025 Drilling Campaign

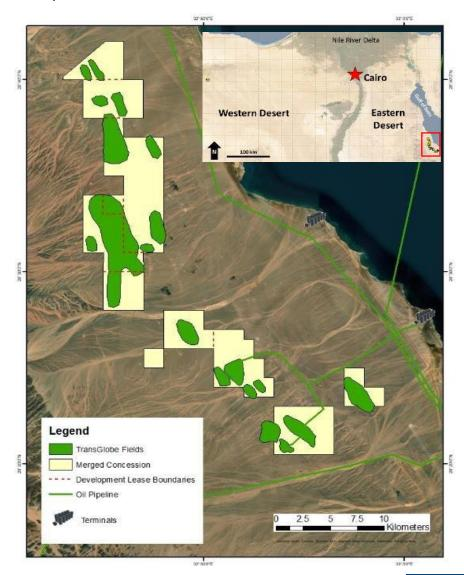
Egypt: Eastern Desert Merged Concession

Newly merged concession offering attractive fiscal terms to enable further development

100% WI Operator

Asset Overview

- > Located onshore in Egypt's Eastern Desert with 52,500 gross acreage position
- > Three previous PSCs were combined into one concession, ratified in early 2022
 - 20-year (15-year primary + 5-year option) contract period
 - Improved fiscal terms to support future growth
 - US\$50m minimum investment in each five-year period for the 15-year primary term
 - US\$66m cost of merged concession (US\$36m paid to date, three annual payments of US\$10m remaining) as compensation to EGPC for reduced government take
 - ~ 1.1 mmboe receivable due to effective date adjustment
- > 1P reserves (NRI) of 8.6 mmboe⁽¹⁾
- > 100% heavy oil production (~21° API gravity)
 - All production sent by pipeline to coastal storage facility where it is stored pending periodic liftings
 - Crude sold to both third parties and Egyptian government with payments received in USD and offsets (EGPC owned services and supply companies)



Slide 11

Egypt Update

Production & Drilling Optimization

Asset Highlights

- Production up 15% sequentially and at the high end of Q2 guidance range
- Continued drilling success with 2023 capital program reaching drilling efficiency milestones
 - Successfully drilled 12 vertical wells in 1H 2023 and 1 horizontal well
 - Improved drilling and completion performance with average drilling days decreasing by more than 50% from 2022 average of 38 days to under 15 days in 1H 2023
 - Reduced the rig-release to artificial lift production period to less than 6 days
- Capital program strong production performance and operational efficiencies supporting increased production guidance and reduction to capital guidance for FY 2023

2Q 2023 Asset Stats

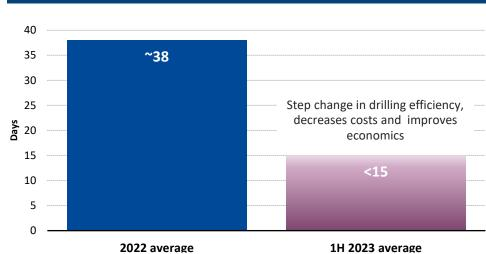


11,579 BOEPD WI Production



100% / 0% / 0%

Improved Drilling Efficiency





Outstanding 2023 Capital Program Results Driving Production Growth

Canada: Harmattan Cardium Assets

A core play in the Western Canadian Sedimentary Basin (WCSB) with substantial potential remaining

Asset Overview

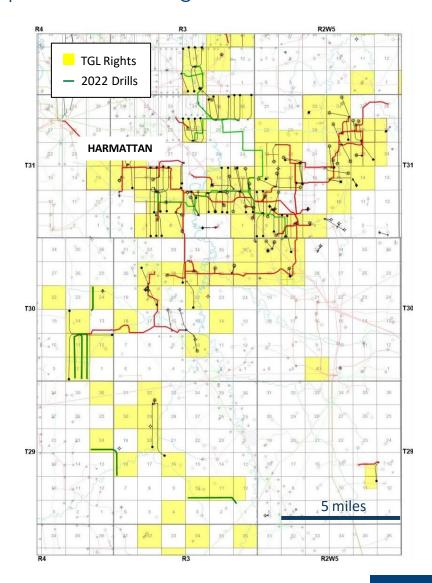
> Cardium assets in the WCSB covering 75,400 gross acres

Production & Reserves

- > 2023 Q2 production (NRI) of 2.8 mboepd
- > 1P reserves (NRI) of 9.2 mmboe⁽¹⁾

Development Plan

- > Focus on production maintenance and free cash flow growth across Harmattan sites
- > Potential to drill in excess of 80 locations over the next 4-6 years
- > Synergies through centralized oil facility, owned gas infrastructure and a sales oil pipeline to reduce trucking



Slide 13

Canada Update

Optimizing Lateral Lengths, Frac Intensity and Facilities

Asset Highlights

- Successfully and safely drilled 2 wells in Q1 2023
 - Drilled a 1.5 mile lateral well
 - Drilled a 2.75 mile lateral well, the longest to date
- The wells retained acreage and achieved an average cycle time of <90 days
- Both wells continuing to exceed production estimates
 - Wells brought online in May
 - One well was a top 15 new oil well producer in Alberta in May
- Moving to longer laterals exclusively in the future
 - Extending laterals to 2.5 and 3 miles should improve the overall economics of future drilling programs
- Working to further optimize frac intensity and shorten cycle times
- Evaluating facility and pad optimization to further enhance economics

2Q 2023 Asset Stats



3,021 BOEPD WI Production



Enhancing Returns By Extending Lateral Length

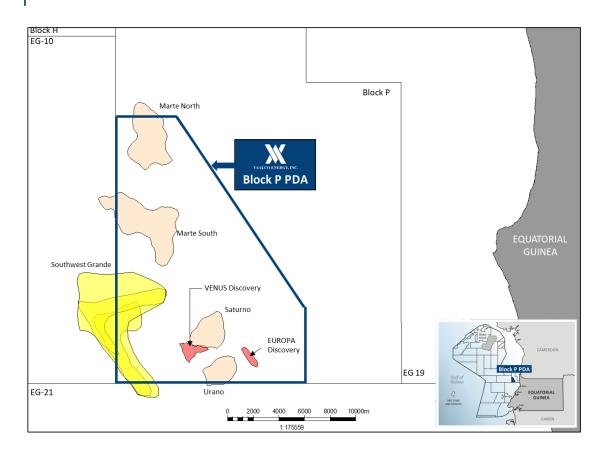




Outstanding 2023 Capital Program Results Driving Production Growth

Equatorial Guinea: Future Growth Potential

Maximizing the value in VAALCO's portfolio



VENUS DISCOVERY

Potential to add: 2P CPR reserves

EUROPA DISCOVERY

Upside potential: Unrisked 2C resource

SW GRANDE PROSPECT

Upside potential: Unrisked Prospective Resources

Material Development Opportunity with Further Upside

- > All wells drilled on Block P have oil shows or oil sands
- PSC license period is for 25 years from date of approval of a development and production plan
- > Discoveries on Block were made by Devon, a prior operator/owner

Current Status

- > In 2021, completed feasibility study of Venus standalone project
- > In September 2022 Plan of development approved by EG government
- > POD in place, finalizing agreements, with first oil forecasted for 2026



Strategy to Accelerate Value Creation While Adding Second Core Area, Reduces Risk and Enhances Upside

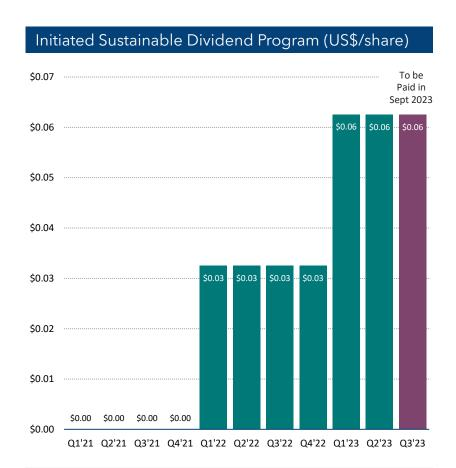
DEBT FREE BALANCE SHEET, STRONG FINANCIAL FOUNDATION

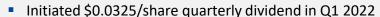
Fully Funding Shareholder Returns and Capital Programs

Strong Liquidity at June 30, 2023 (US\$m) Cash and Cash Equivalents RBL Availability Liquidity US\$96m US\$50m

Q2 2023

- VAALCO has ~US\$50m undrawn RBL
- Fully funding capex, dividends and share buybacks while maintaining solid liquidity

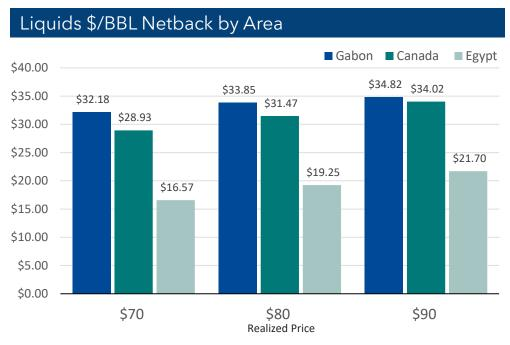


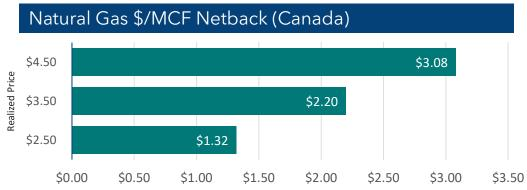


 Increased dividend in 2023 by 92% to \$0.0625/share quarterly



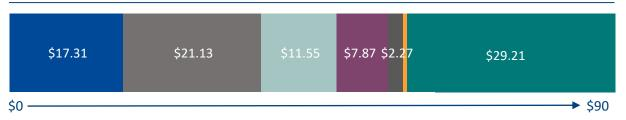
2023 NETBACKS AT DIFFERENT PRICE SCENARIOS








FY2023 Margins at \$90 Realized Oil and Midpoint of Guidance



FY2023 Margins at \$80 Realized Oil and Midpoint of Guidance



FY2023 Margins at \$70 Realized Oil and Midpoint of Guidance



Environmental, Social, Governance

Cultural alignment and shared track record for environmental stewardship enhances Combined Company's ability to deliver an effective ESG agenda

Track Record and Commitment of Combined Group



- > Zero significant reportable environmental incidents past 5/10 years
- > Scale enhances development of climate resilience strategies, including:
 - Defining investment programs to enhance emissions control
 - Targeted plan to reduce methane emissions
 - Access to renewable energy sources



- > Exceptional operational and process safety performance
- > Track record of significant socio-economic contributions to host countries:
 - Tax and royalty payments
 - Spend with national suppliers
 - Advanced workforce nationalization programs, in step with local content objectives
- > Social license to operate underpinned by proactive community and NGO engagement



- > Commitment to highest standard of transparent and ethical behavior
- > Full compliance with respective corporate governance codes to be maintained post-merger
- > Full alignment to SASB ESG reporting framework and engaged in TCFD program

VAALCO Select ESG Performance

- Zero significant reportable hydrocarbon (oil) spills over c.20 year operating history
- Undertook a comprehensive baseline study to manage and reduce carbon footprint
- Launched wildlife inventory project in 2021
- Contributed towards the installation of water wells, solar lights, and supply of medical equipment and rebuilding of schools in Gabon





TransGlobe Select ESG Performance

- Currently assessing venting elimination and pump/heater power options
- > Established HSES⁽²⁾ & integrity management system
- Supported the purchase of 50 new houses for families affected by floods and the purchase and delivery of Covid relief packages in Egypt





⁽²⁾ HSES: Health Safety and Environmental Services

APPENDIX Creating a Diversified African E&P Business Supporting Sustainable Growth & Shareholder Returns

2023 Full Year Guidance

(As of August 9, 2023)

	Q3 2023	FY 2023			
WI Production¹ (BOEPD)					
Gabon	9,400 - 10,100	9,700 - 10,100			
Egypt	10,900 - 11,800	10,000 - 11,500			
Canada	2,750 - 2,900	2,500 - 2,800			
Total VAALCO WI Production	23,050 - 24,800	22,200 - 24,300			
NRI Production¹ (BOEPD)					
Total VAALCO NRI Production	17,500 - 19,200	17,300 - 19,000			
WI Sales (BOEPD)					
Gabon	11,800 - 12,100	9,700 - 10,100			
Egypt	11,100 - 12,500	10,000 - 11,500			
Canada	2,750 - 2,900	2,500 - 2,800			
Total VAALCO WI Sales	25,650 - 27,500	22,200 - 24,300			
NRI Sales (BOEPD)					
Total VAALCO NRI Sales	18,400 - 20,600	17,300 - 19,000			
Production Expense ² (millions)	\$42.5 – \$48.5	\$151.0 – \$161.5			
Production Expense per WI BOE	\$17.00 - \$21.00	\$17.00 – \$20.00			
Production Expense per NRI BOE	\$22.00 - \$29.00	\$22.00 - \$25.00			
Offshore Workovers (millions)	\$0 – \$0	\$2 – \$5			
Cash G&A³ (millions)	\$4.0 – \$6.0	\$18.0 - \$21.0			
CAPEX (millions)	\$14 – \$18	\$65 – \$75			
DD&A (\$/BO)	\$20.0 – \$22.0	\$20.0 – \$22.00			

FY Commentary

Increased range due to production optimization and improved uptime
Increased range due to better than expected 2023 drilling results
Increased range due to better than expected 2023 drilling results

Increased range slightly due to Gabon SEENT pipeline repairs and cost inflation Higher sales almost completely offset higher costs on a per BOE basis Higher sales almost completely offset higher costs on a per BOE basis

Reducing capex range driven by capital efficiency in Egypt and Canada

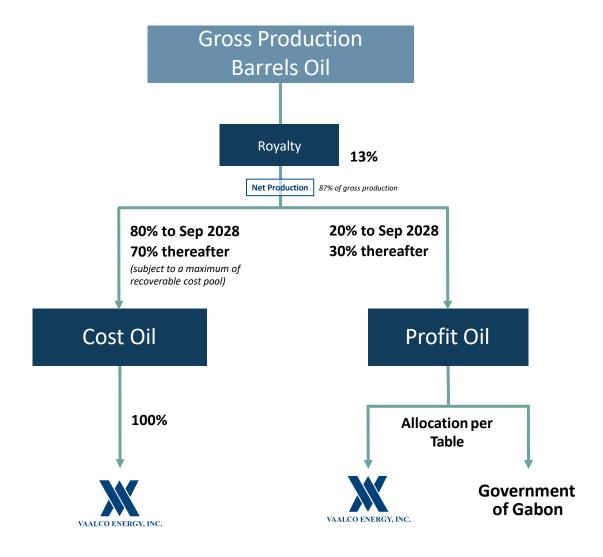
¹⁾ WI is Working interest to VAALCO and NRI is net of royalties

²⁾ Excludes offshore workover expense and stock-based compensation

³⁾ Excludes stock-based compensation

Etame: PSC Terms

Attractive PSC with 80% Cost Recovery Until 2028



Etame: Key Terms

Key Terms	
Government back-in - Tullow	7.5% carried through June 2026, 10% thereafter
Abandonment	Abandonment fund fully funded through operations
Production and Development Term	10 yrs through 2028 plus two 5 yr options

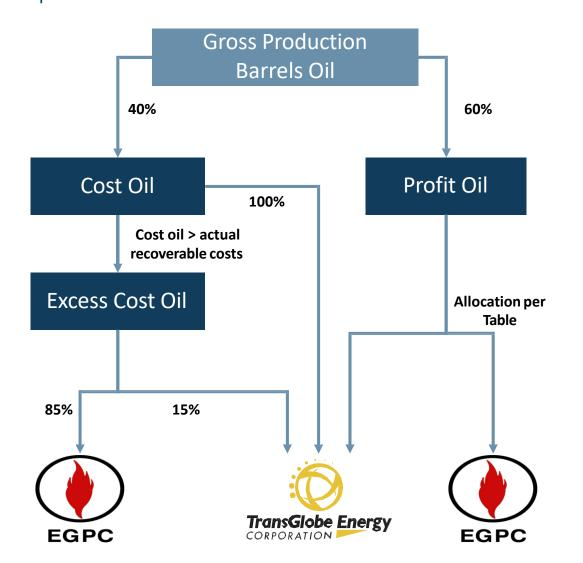
Etame: Profit Oil Split

Profit Oil Split (Gross BOPD)	Contractor	State
0 - 10,000	50%	50%
10,000 - 25,000	45%	55%
25,000 +	40%	60%

Profit oil is split based on a weighted average of production across the different levels shown above

Egypt: Eastern Desert PSC Terms

Improved PSC terms enhance sustainable future investment



Brent	Production (quarterly average)									
Price US\$/bbl	≤ 5,00	0 Bopd	> 5,000Bopd and ≤ 10,000Bopd		> 10,000 Bopd and ≤ 15,000 Bopd		> 15,000 Bopd and ≤ 25,000 Bopd		> 25,000 Bopd	
	EGPC	TG	EGPC	TG	EGPC	TG	EGPC	TG	EGPC	TG
	%	%	%	%	%	%	%	%	%	%
≤ 40 US\$	67	33	68	32	69	31	70	30	71	29
> 40 and ≤ 60 US\$	68	32	69	31	70	30	71	29	72	28
> 60 and ≤ 80 US\$	70	30	71	29	72	28	74	26	76	24
> 80 and ≤ 100 US\$	72.5	27.5	73	27	74	26	76	24	78	22
> 100 US\$	75	25	76	24	77	23	78	22	80	20

- > Cost Oil Company PSC expenditures are recovered out of 40% of all petroleum produced
- > **Profit Oil** Of the remaining 60% of all petroleum produced (after cost recovery) the production is shared between the Company and EGPC based on the above table
- Excess Cost Oil If Cost Oil above exceeds the actual allowable recoverable costs, this is Excess Cost Oil and is shared between the Company and EGPC (TransGlobe 15%)
- > **Taxes** Captured in the net government entitlement oil share due to EGPC (no additional TransGlobe burden)
- > TransGlobe Oil Entitlement is the sum of Cost Oil, Profit Oil and Excess Cost Oil (if any)

Reconciliations

		Three Months Ended						Six Months Ended			
Reconciliation of Net Income to Adjusted EBITDAX	30-Jun-23 3		30-Jun-22		31-Mar-23		30-Jun-23		30-Jun-22		
Net income	\$	6,752	\$	15,104	\$	3,470	\$	10,222	\$	27,268	
Add back:											
Impact of discontinued operations		2		20		13		15		32	
Interest expense (income), net		1,703		118		2,246		3,949		121	
Income tax expense (benefit)		11,588		46,252		14,771		26,359		41,624	
Depreciation, depletion and amortization		38,003		8,191		24,417		62,420		12,864	
Exploration expense		57		67		8		65		194	
FPSO Demobilization - Norms Waste Disposal		5,647		_		_		5,647		_	
Non-cash or unusual items:											
Stock-based compensation		605		842		649		1,254		2,264	
Unrealized derivative instruments loss (gain)		(35)		(11,517)		(80)		(115)		7,741	
(Gain) /adjustment of acquisition price, net		_		_		1,412		1,412		-	
Arrangement Costs		_		1,199		-		-		1,199	
Other operating (income) expense, net		303		_		_		303		5	
Credit losses and other		680		571		935	_	1,615	_	1,063	
Adjusted EBITDAX	\$	65,305	\$	60,847	\$	47,841	\$	113,146	\$	94,375	

Non-GAAP Measure Reconciliation CASH RECONCILIATION OF FREE CASH FLOW FOR EQUITY HOLDERS & SHAREHOLDER RETURNS

Please refer to CONDENSED CONSOLIDATED STATEMENTS OF CASH FLOWS in our filed 10Q

	Q2 June 2023	YTD MARCH	YTD JUNE
	US\$000	US\$000	US\$000
Cash Flow from operations	35,563	42,006	77,569
Capital Invested	(27,132)	(27,700)	(54,832)
Payments for Leases	(1,678)	(1,701)	(3,379)
Deferred Financing	(30)		(30)
Free Cash Flow for Equity Holders	6,723	12,605	19,328
Dividends Paid	(6,717)	(6,735)	(13,452)
Treasury Buyback	(6,026)	(5,377)	(11,403)
Returned to Shareholders	(12,743)	(12,112)	(24,855)
Proceeds from issuance stock	108	274	382
Effects of exchange rate on cash balances	24	(309)	(285)
	132	(35)	97
Change in Cash	(5,888)	458	(5,430)
Cash At Start	60,234	59,776	59,776
Net Change in Cash	(5,888)	458	(5,430)
Cash At End	54,346	60,234	54,346



CONTACT



CORPORATE OFFICE

9800 Richmond Avenue, Suite 700, Houston, Texas 77042

T 713.623.0801 F 713.623.0982 E vaalco@vaalco.com

BRANCH OFFICES

VAALCO Gabon SA B.P. 1335, Port Gentil, Gabon

T +241-(0)1-56-55-29

VAALCO London 17 Hanover Square, London W1S 1BNT

VAALCO Equatorial Guinea
Office 2-1, 3rd Floor,

Autovia Aeropuerto, Kosmos Building, Energy Square, Malabo II, Equatorial Guinea

VAALCO Canada

900, 444 – 5th Avenue S.W. Calgary, Alberta, Canada T2P 2T8

T +1.403.264.9888

VAALCO Egypt

6 Badr Towers Ring Road, Maadi Cairo, Egypt

T +03 4845237

INVESTOR CONTACTS

U.S. - Al Petrie / Chris Delange

T 713.543.3422 E apetrie@vaalco.com U.K. - Ben Romney / Barry Archer

T 44.0.20.7466.5000 E vaalco@buchanan.uk.com