

Q1 FY2022 Earnings

Presentation of financial information & forward-looking statements

Historical financial and operating data in this presentation reflect the consolidated results of ResMed Inc., its subsidiaries, and its legal entities, for the periods indicated.

This presentation includes financial information prepared in accordance with accounting principles generally accepted in the United States, or GAAP, as well as other financial measures referred to as non-GAAP. The non-GAAP financial measures in this presentation, which include non-GAAP Income from Operations, non-GAAP Net Income, and non-GAAP Diluted Earnings per Share, should be considered in addition to, but not as substitutes for, the information prepared in accordance with GAAP. For reconciliations of the non-GAAP financial measures to the most comparable GAAP measures, please refer to the earnings release associated with the relevant reporting period, which can be found on the investor relations section of our corporate website (investor.resmed.com).


In addition to historical information, this presentation contains "forward-looking statements" within the meaning of the Private Securities Litigation Reform Act of 1995. These forward-looking statements are based on ResMed's current expectations of future revenue or earnings, new product development, new product launches, new markets for its products, integration of acquisitions, leveraging of strategic investments, litigation, and tax outlook. Forward-looking statements can generally be identified by terminology such as "may", "will", "should", "expects", "intends", "plans", "anticipates", "believes", "estimates", "predicts", "potential", or "continue", or variations of these terms, or the negative of these terms or other comparable terminology.

ResMed's expectations, beliefs, and forecasts are expressed in good faith and are believed to have a reasonable basis, but actual results could differ materially from those stated or implied by these forward-looking statements. ResMed assumes no obligation to update the forward-looking information in this presentation, whether as a result of new information, future events, or otherwise. For further discussion of the various factors that could impact actual events or results, please review the "Risk Factors" identified in ResMed's quarterly and annual reports filed with the SEC. All forward-looking statements included in this presentation should be considered in the context of these risks. Investors and prospective investors are cautioned not to unduly rely on our forward-looking statements.



Our mission is to change 250 million lives in 2025

We're proud to offer digital and connected health solutions that help those with sleep apnea, COPD, and other respiratory diseases live happier, healthier lives in the comfort of home or care setting of their choice

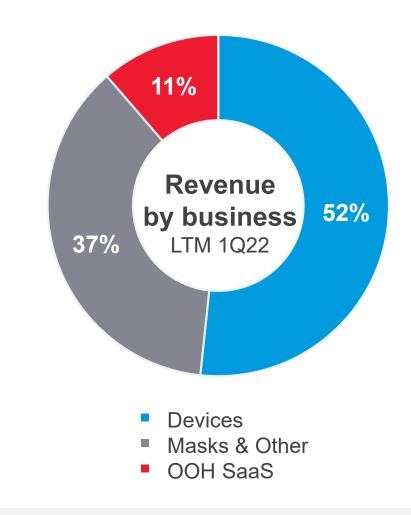


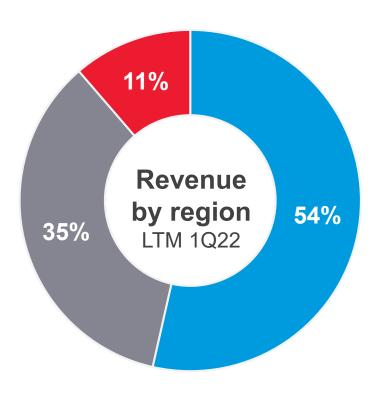
During the last 12 months, we changed over **130 million lives** with our digital health products and cloud-based software solutions

ResMed | The global leader in connected and digital health

Key Statistics¹

Headquarters	San Diego, CA
Founded	1989
LTM 1Q22 revenue	\$3.2B
Listed (NYSE, ASX)	1995, RMD
Market cap	~\$40B
Countries served	140+
Total employees	~8,000





- U.S., Canada, and Latin America
- Europe, Asia, and Other
- U.S. SaaS

Our businesses

Sleep Apnea

Delivering a market-leading patient experience through innovative solutions that lower overall costs for treating sleep apnea patients and improve clinical outcomes by leveraging global digital health solutions

Respiratory Care

Improving the lives of patients with COPD, asthma, and other key chronic respiratory diseases on their healthcare journey – lowering costs, preventing hospitalization, and creating end-to-end care solutions

Software as a Service (SaaS)

Providing a network out-of-hospital healthcare SaaS management solutions that help providers deliver more personalized care, measurable results, and improved health outcomes across large populations



ResMed 2025: a patient-centric, digitally-enabled strategy



250 million lives improved in out-of-hospital healthcare in 2025!

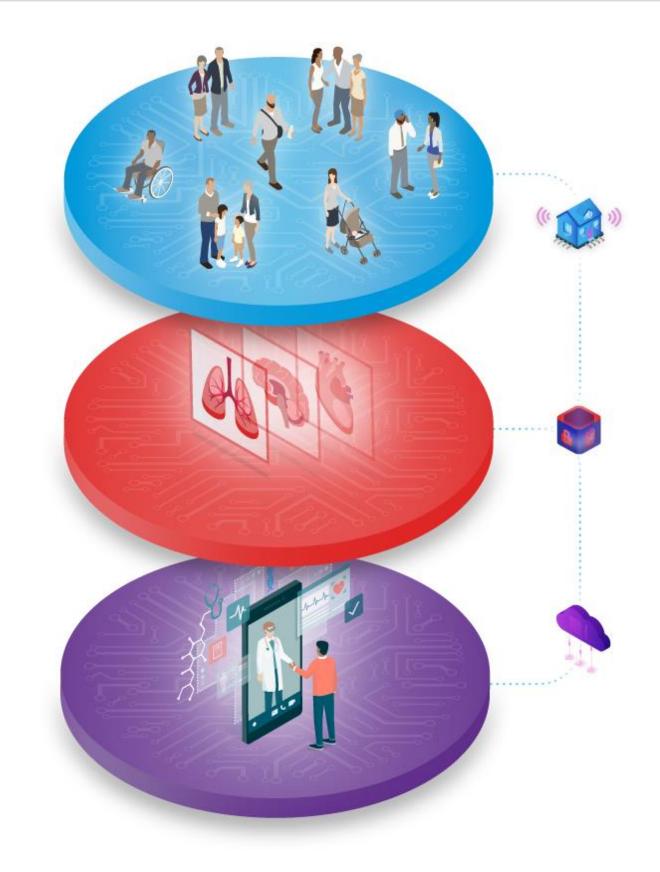
and higher quality lives in the comfort of their home

Growth Focus • Global health epidemics in sleep apnea, COPD, other major chronic conditions, and SaaS solutions that improve care in out-of-hospital settings

Growth Advantage ♦ Transform care through innovative solutions and tech-driven integrated care to drive superior outcomes, experiences, and efficiency

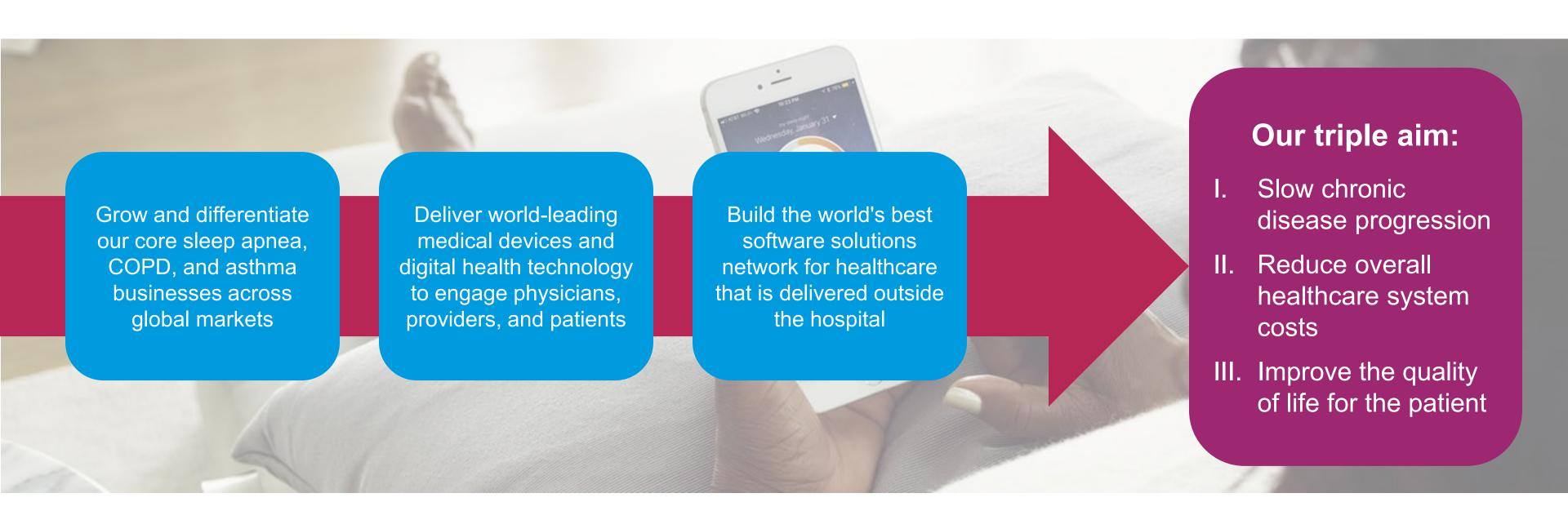
Growth Foundations ♦ High-performing, diverse, and entrepreneurial people

- Industry-leading innovation and business excellence
- Digital health technology and scientific leadership





Priorities that guide our daily focus



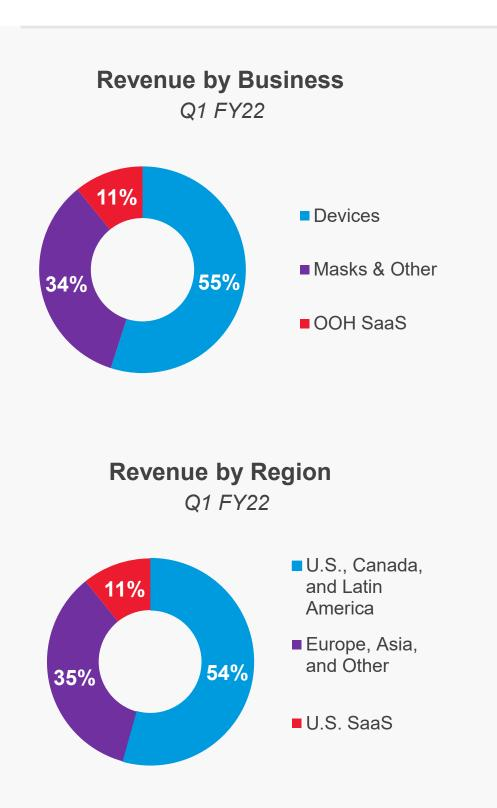
Empower people to live happier, healthier, and higher quality lives in the comfort of their homes

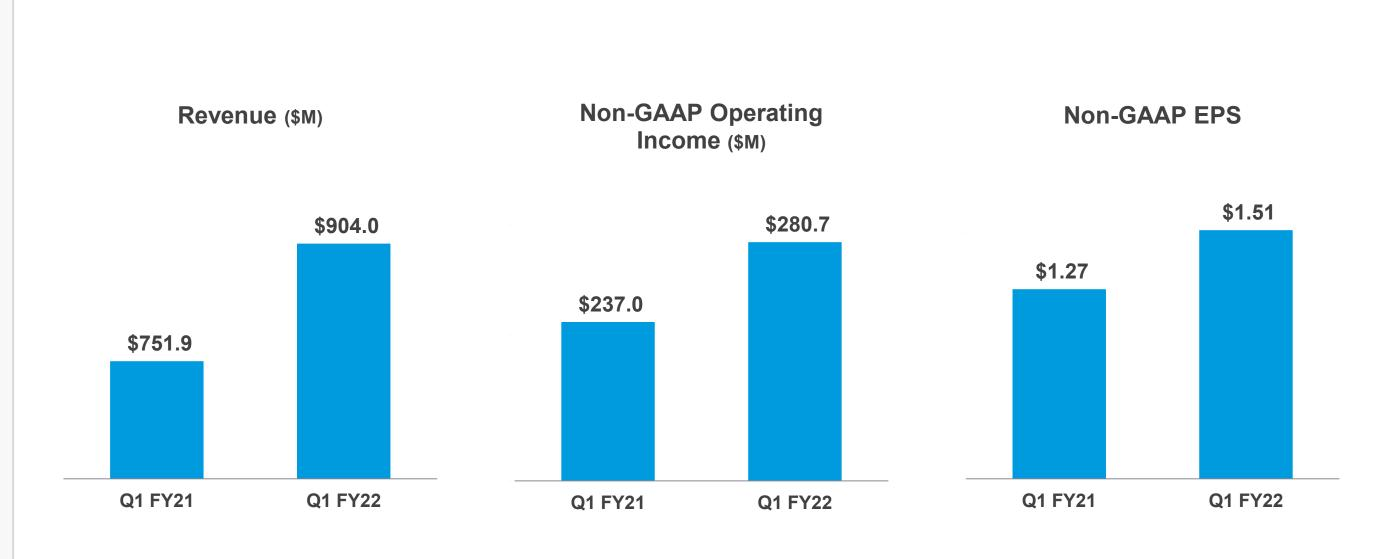


Financial Results



Q1 FY22 financial results





NOTE: See reconciliation to GAAP in Appendix



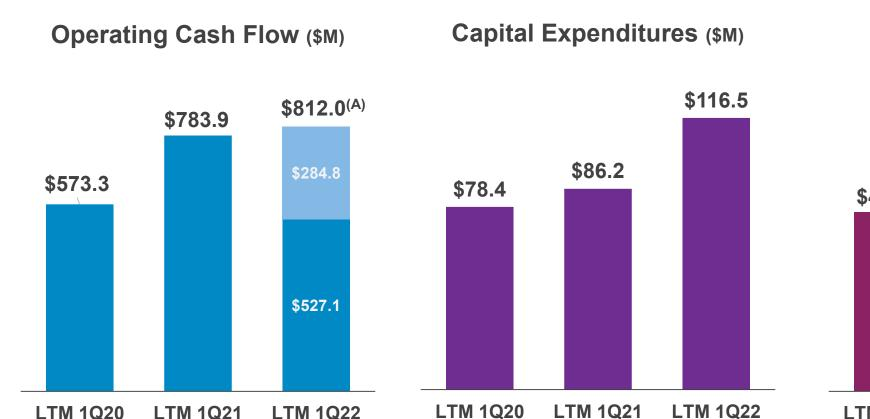
Strong balance sheet and recurring free cash flow

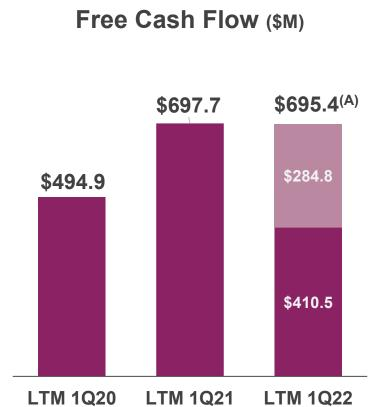
Total debt outstanding \$806M

Less: Cash & cash equiv. \$276M

Net Debt \$530M

Unused borrowing capacity \$1,450M

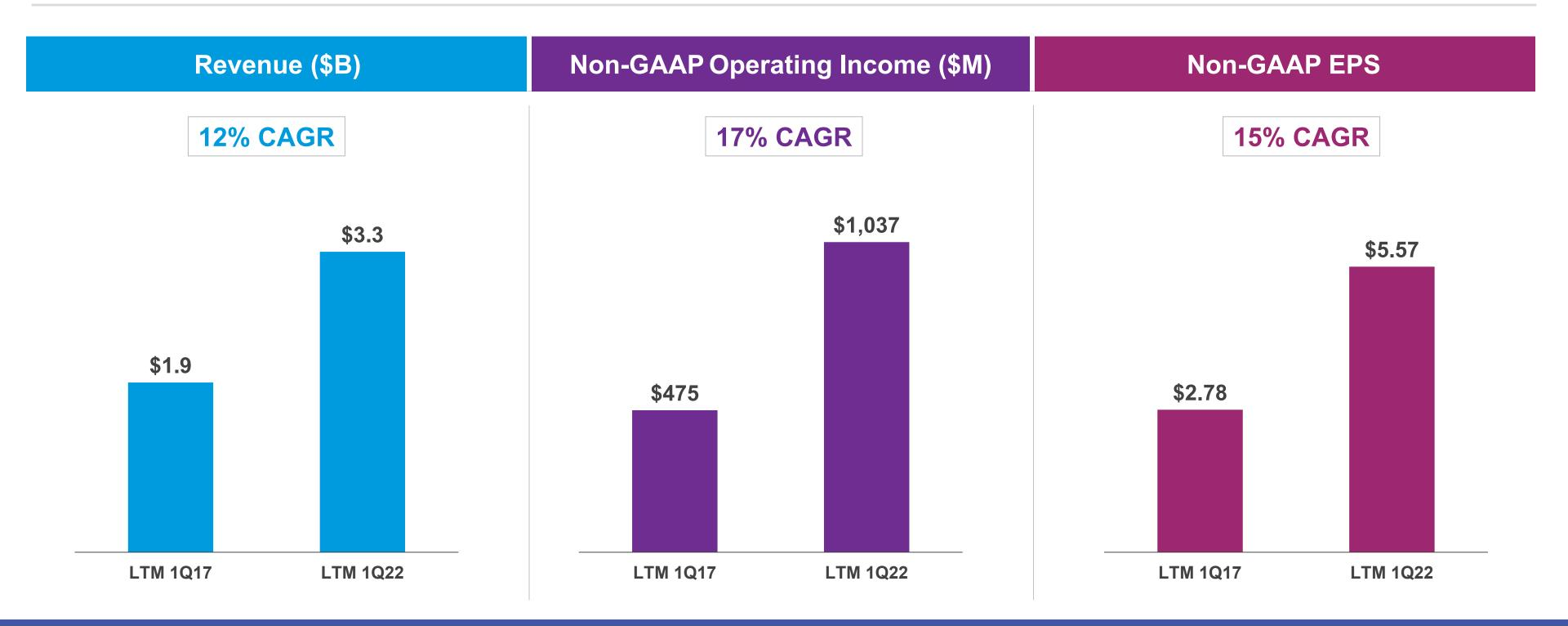




Low leverage and strong liquidity provide financial flexibility



Track record of strong financial returns for shareholders



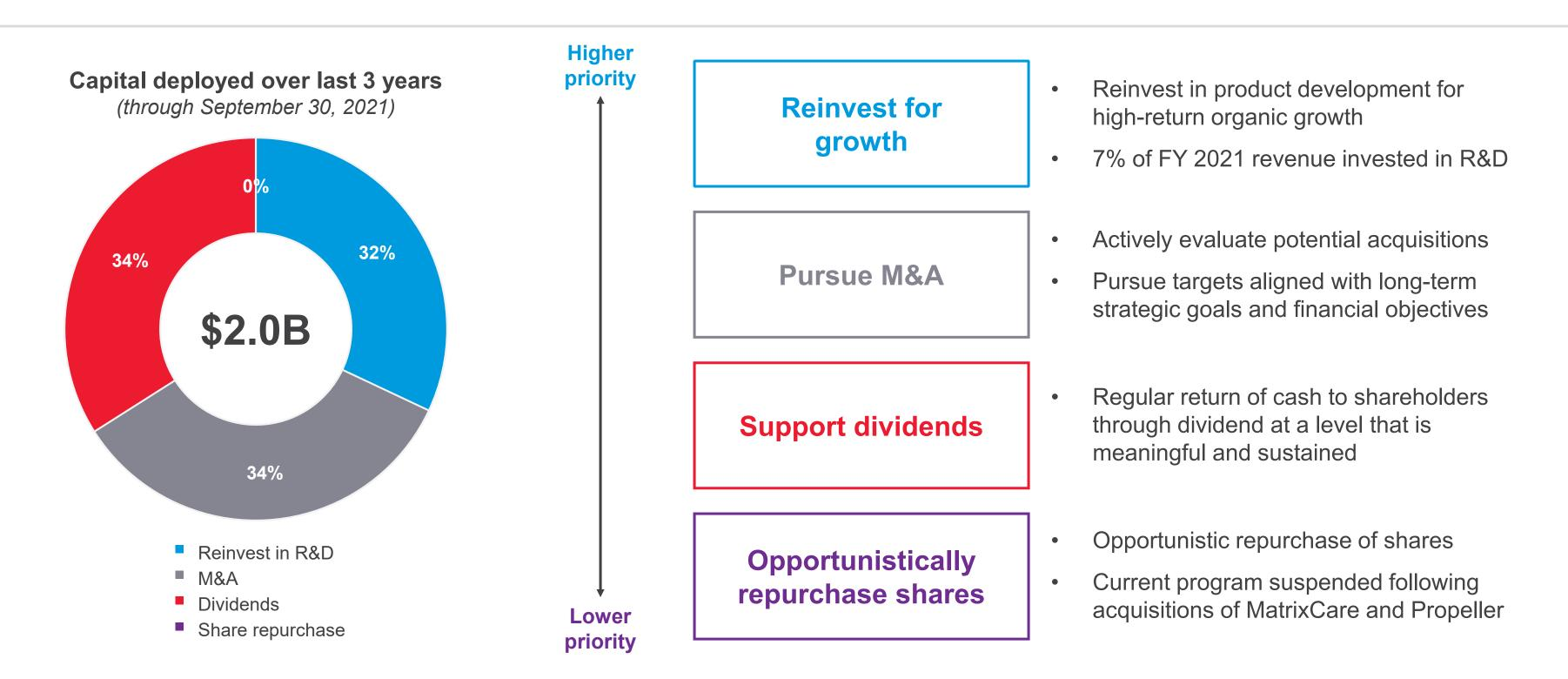
Total shareholder return, TSR (NYSE shares as of 9/30/2021): 1-yr 55%

3-yr 136%

5-yr 334%



Strategic capital allocation framework



Disciplined focus on ROIC and delivering total return



Driving long-term shareholder value







Growth & Innovation

Market Dynamics

Financial Results

- Global leader in digital health for sleep and respiratory care
- Long-term growth opportunities
- 8,500+ patents and designs
- ~7-8% of revenue invested in R&D

- Underpenetrated markets in sleep and COPD
- Healthcare costs continue to increase
- Focus on improving patient outcomes
- Value-based technology solutions

- Historical revenue and profit growth
- Recurring revenue
- Operating excellence program
- Strong track record of disciplined capital deployment

ResMed is the global leader in connected & digital health



Contact Investor Relations

Phone: (858) 836-5971

Email: investorrelations@resmed.com

Website: investor.resmed.com

APPENDIX



Reconciliation of non-GAAP financial measures

The measures "non-GAAP gross profit" and "non-GAAP gross margin" excludes amortization expense from acquired intangibles related to cost of sales and are reconciled below:

Three Months Ended

58.3 %

(Unaudited; \$ in thousands, except for per share amounts)

	September 30, 2021		September 30, 2020	
Revenue	\$	904,015	\$	751,944
GAAP cost of sales Less: Amortization of acquired intangibles (A)	\$	397,726 (11,059)	\$	313,283 (11,979)
Non-GAAP cost of sales	\$	386,667	\$	301,304
GAAP gross profit GAAP gross margin	\$	506,289 56.0 %	\$	438,661 58.3 %
Non-GAAP gross profit Non-GAAP gross margin	\$	517,348 57.2 %	\$	450,640 59.9 %

ResMed believes that non-GAAP diluted earnings per share is an additional measure of performance that investors can use to compare operating results between reporting periods. ResMed uses non-GAAP information internally in planning, forecasting, and evaluating the results of operations in the current period and in comparing it to past periods. ResMed believes this information provides investors better insight when evaluating ResMed's performance from core operations and provides consistent financial reporting. The use of non-GAAP measures is intended to supplement, and not to replace, the presentation of net income and other GAAP measures. Like all non-GAAP measures, non-GAAP earnings are subject to inherent limitations because they do not include all the expenses that must be included under GAAP.



⁽A) ResMed adjusts for the impact of the amortization of acquired intangibles, reserve for disputed tax positions and the (gain) loss on equity investments from their evaluation of ongoing operations, and believes that investors benefit from adjusting these items to facilitate a more meaningful evaluation of current operating performance.

Reconciliation of non-GAAP financial measures, cont'd

The measure "non-GAAP income from operations" is reconciled with GAAP income from operations below:

(Unaudited; \$ in thousands, except for per share amounts)

GAAP income from operations Amortization of acquired intangibles - cost of sales (A) Amortization of acquired intangibles - operating expenses (A) Non-GAAP income from operations

_	Three Months Ended							
	0 -	t.aa.la.a	0.5	t.aa.b.a				
	September 30, 2021		September 30, 2020					
_		2021		2020				
	\$	261,913	\$	216,896				
		11,059		11,979				
_		7,707		8,243				
	\$	280,679	\$	237,118				

ResMed believes that non-GAAP diluted earnings per share is an additional measure of performance that investors can use to compare operating results between reporting periods. ResMed uses non-GAAP information internally in planning, forecasting, and evaluating the results of operations in the current period and in comparing it to past periods. ResMed believes this information provides investors better insight when evaluating ResMed's performance from core operations and provides consistent financial reporting. The use of non-GAAP measures is intended to supplement, and not to replace, the presentation of net income and other GAAP measures. Like all non-GAAP measures, non-GAAP earnings are subject to inherent limitations because they do not include all the expenses that must be included under GAAP.



⁽A) ResMed adjusts for the impact of the amortization of acquired intangibles, reserve for disputed tax positions and the (gain) loss on equity investments from their evaluation of ongoing operations, and believes that investors benefit from adjusting these items to facilitate a more meaningful evaluation of current operating performance.

Reconciliation of non-GAAP financial measures, cont'd

The measure "non-GAAP net income" and "non-GAAP diluted earnings per share" are reconciled with GAAP net income and GAAP diluted earnings per share in the table below:

Three Months Ended

(Unaudited; \$ in thousands, except for per share amounts)

	September 30, 2021		September 30, 2020	
GAAP net income	\$	203,613	\$	178,372
Amortization of acquired intangibles - cost of sales, net of tax ^(A)		8,435		9,169
Amortization of acquired intangibles - operating expenses, net of tax ^(A)		5,878		6,309
Reserve for disputed tax position ^(A)		4,111		_
(Gain) loss on equity investments ^(A)		-		(8,476)
Non-GAAP net income (A)	\$	222,037	\$	185,374
GAAP diluted shares outstanding		146,860		146,100
GAAP diluted earnings per share	\$	1.39	\$	1.22
Non-GAAP diluted earnings per share (A)	\$	1.51	\$	1.27

ResMed believes that non-GAAP diluted earnings per share is an additional measure of performance that investors can use to compare operating results between reporting periods. ResMed uses non-GAAP information internally in planning, forecasting, and evaluating the results of operations in the current period and in comparing it to past periods. ResMed believes this information provides investors better insight when evaluating ResMed's performance from core operations and provides consistent financial reporting. The use of non-GAAP measures is intended to supplement, and not to replace, the presentation of net income and other GAAP measures. Like all non-GAAP measures, non-GAAP earnings are subject to inherent limitations because they do not include all the expenses that must be included under GAAP.



⁽A) ResMed adjusts for the impact of the amortization of acquired intangibles, reserve for disputed tax positions and the (gain) loss on equity investments from their evaluation of ongoing operations, and believes that investors benefit from adjusting these items to facilitate a more meaningful evaluation of current operating performance.