

Q3 FY2021 Earnings

April 29, 2021

Presentation of financial information & forward-looking statements

Historical financial and operating data in this presentation reflect the consolidated results of ResMed Inc., its subsidiaries, and its legal entities, for the periods indicated.

This presentation includes financial information prepared in accordance with accounting principles generally accepted in the United States, or GAAP, as well as other financial measures referred to as non-GAAP. The non-GAAP financial measures in this presentation, which include non-GAAP Income from Operations, non-GAAP Net Income, and non-GAAP Diluted Earnings per Share, should be considered in addition to, but not as substitutes for, the information prepared in accordance with GAAP. For reconciliations of the non-GAAP financial measures to the most comparable GAAP measures, please refer to the earnings release associated with the relevant reporting period, which can be found on the investor relations section of our corporate website (investor.resmed.com).


In addition to historical information, this presentation contains "forward-looking statements" within the meaning of the Private Securities Litigation Reform Act of 1995. These forward-looking statements are based on ResMed's current expectations of future revenue or earnings, new product development, new product launches, new markets for its products, integration of acquisitions, leveraging of strategic investments, litigation, and tax outlook. Forward-looking statements can generally be identified by terminology such as "may", "will", "should", "expects", "intends", "plans", "anticipates", "believes", "estimates", "predicts", "potential", or "continue", or variations of these terms, or the negative of these terms or other comparable terminology.

ResMed's expectations, beliefs, and forecasts are expressed in good faith and are believed to have a reasonable basis, but actual results could differ materially from those stated or implied by these forward-looking statements. ResMed assumes no obligation to update the forward-looking information in this presentation, whether as a result of new information, future events, or otherwise. For further discussion of the various factors that could impact actual events or results, please review the "Risk Factors" identified in ResMed's quarterly and annual reports filed with the SEC. All forward-looking statements included in this presentation should be considered in the context of these risks. Investors and prospective investors are cautioned not to unduly rely on our forward-looking statements.



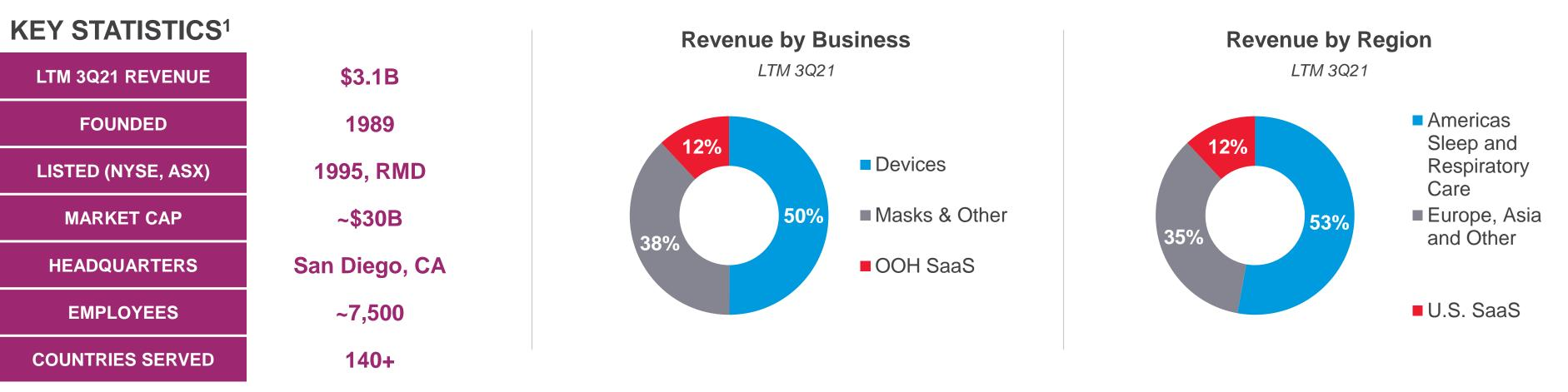
Our mission is to change 250 million lives in 2025

We're proud to offer digital and connected health solutions that help those with sleep apnea, COPD, and other respiratory diseases live happier, healthier lives in the comfort of home or care setting of their choice



During the last 12 months, we changed over **121 million lives** with our digital health products and cloud-based software solutions

ResMed at a glance



OUR BUSINESSES

RESPIRATORY CARE

Delivering a world-class patient experience through innovative solutions that lower overall costs for treating sleep apnea patients and improve clinical outcomes

SLEEP

Changing the lives of COPD and other patients with respiratory diseases on their healthcare journey by bringing new solutions for unmet needs

¹ As of 31Mar21

4 © 2021 ResMed | Q3 2021 Earnings Presentation – Apr 29, 2021

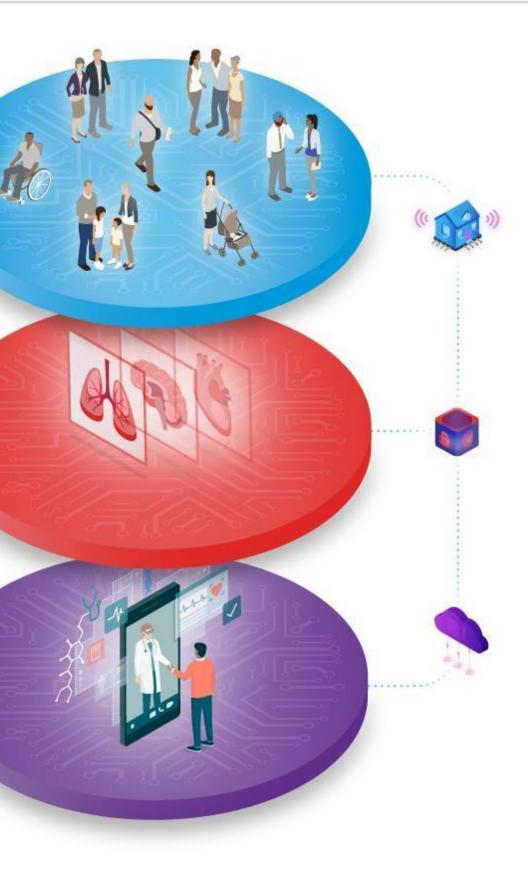
SOFTWARE AS A SERVICE (SaaS)

A network of out-of-hospital healthcare management solutions designed to help providers deliver more personalized care, measurable results, and improved health outcomes.



ResMed 2025: a patient-centric, digitally-enabled strategy

ResMed 2025	250 million lives improved in out-of-hospital healthcare in 2025!
Purpose	Empower people to live happier, healthier, and higher quality lives in the comfort of their home
Growth Focus	Global health epidemics in sleep apnea, COPD, other major chronic conditions, and SaaS solutions that improve care in out-of-hospital settings
Growth Advantage	Transform care through innovative solutions and tech-driven integrated care to drive superior outcomes, experiences, and efficiency
Growth Foundations	 High-performing, diverse, and entrepreneurial people Industry-leading innovation and business excellence Digital health technology and scientific leadership





Priorities that guide our daily focus

Grow and differentiate our core sleep apnea, COPD, and asthma businesses across global markets Deliver world-leading medical devices and digital health technology to engage physicians, providers, and patients Build the world's best software solutions network for healthcare that is delivered outside the hospital

Empower people to live happier, healthier, and higher quality lives in the comfort of their homes

6 © 2021 ResMed | Q3 2021 Earnings Presentation – Apr 29, 2021



Our triple aim:

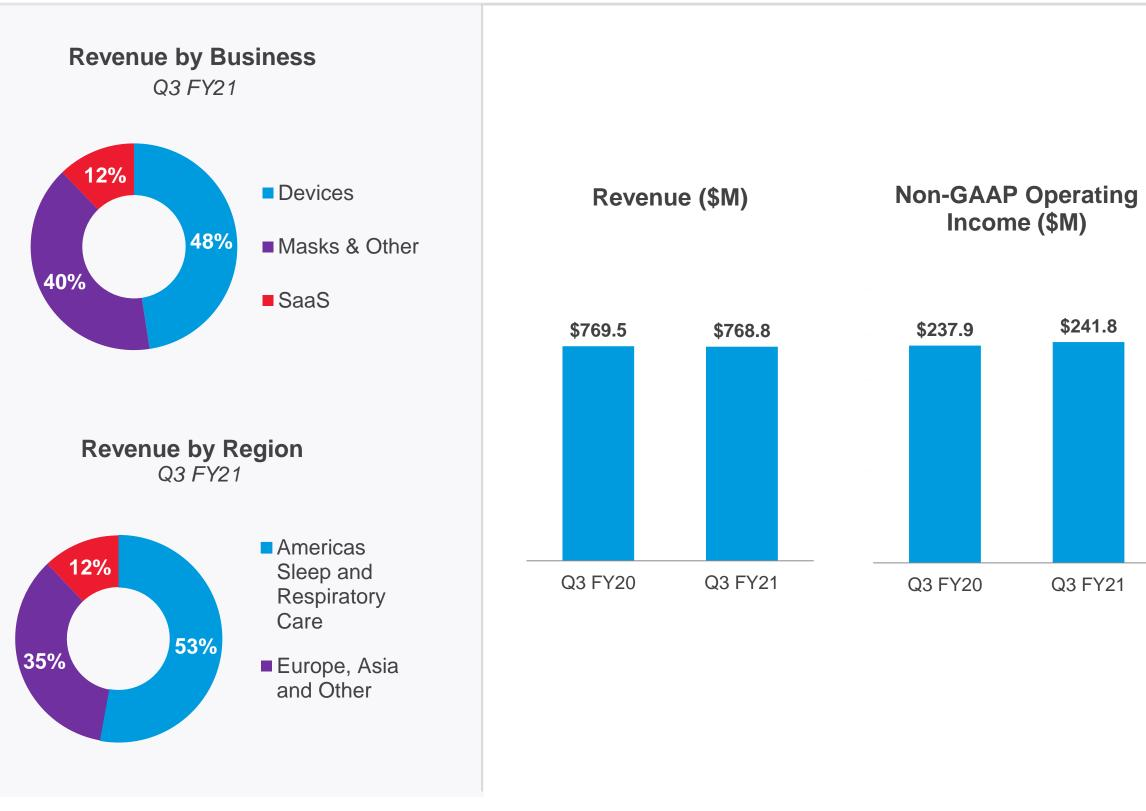
- . Slow chronic disease progression
- II. Reduce overall healthcare system costs
- III. Improve the quality of life for the patient



Financial Results



Q3 FY21 financial results



NOTE: See reconciliation to GAAP in Appendix

Non-GAAP EPS



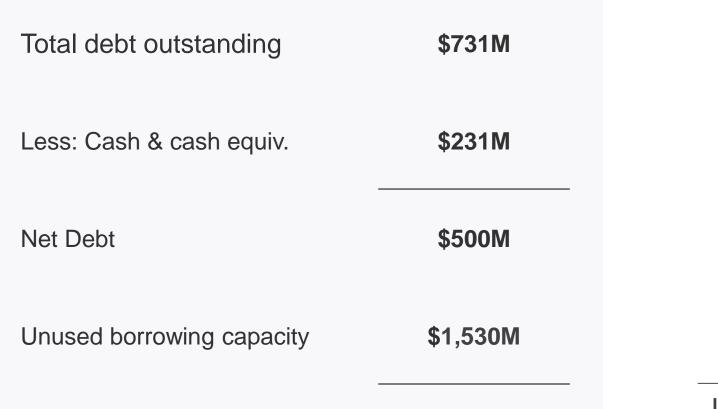


\$210.1





Strong balance sheet and recurring free cash flow

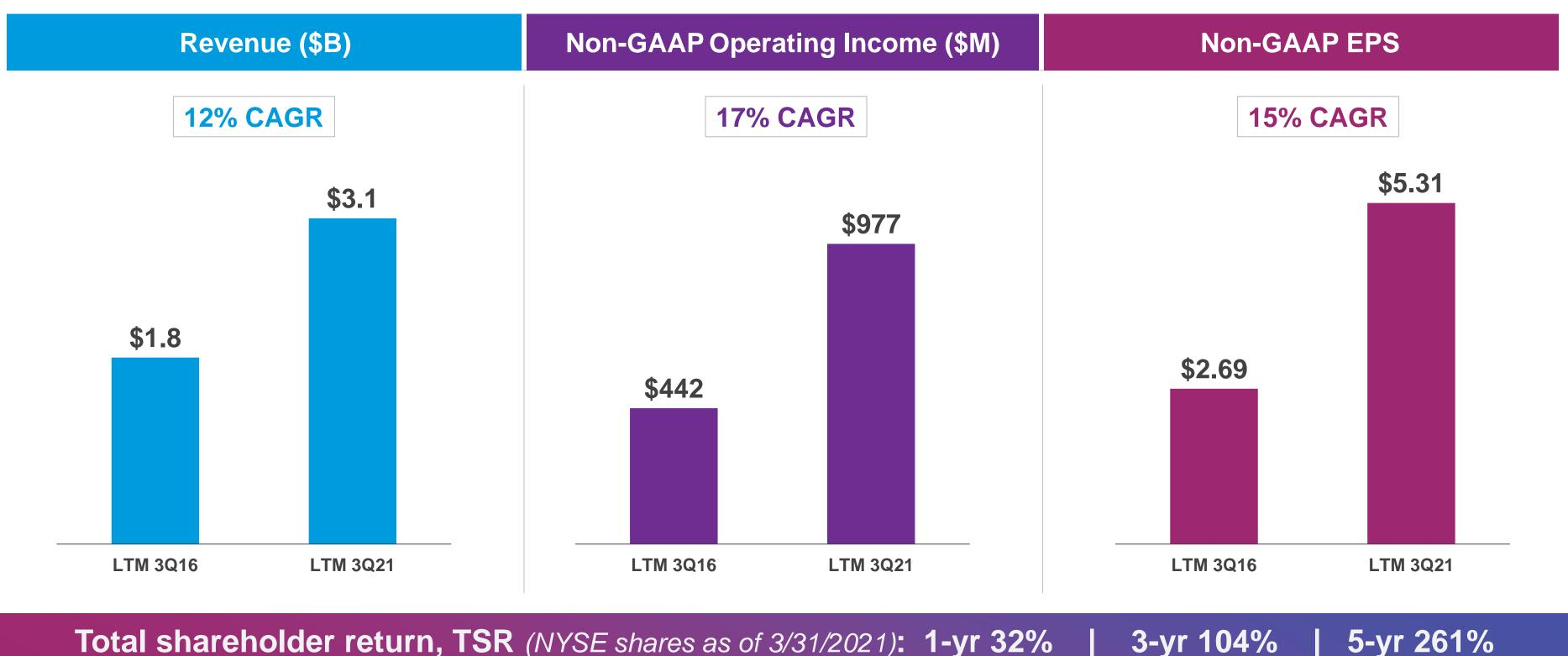




Low leverage and strong liquidity provide financial flexibility



Track record of strong financial returns for shareholders

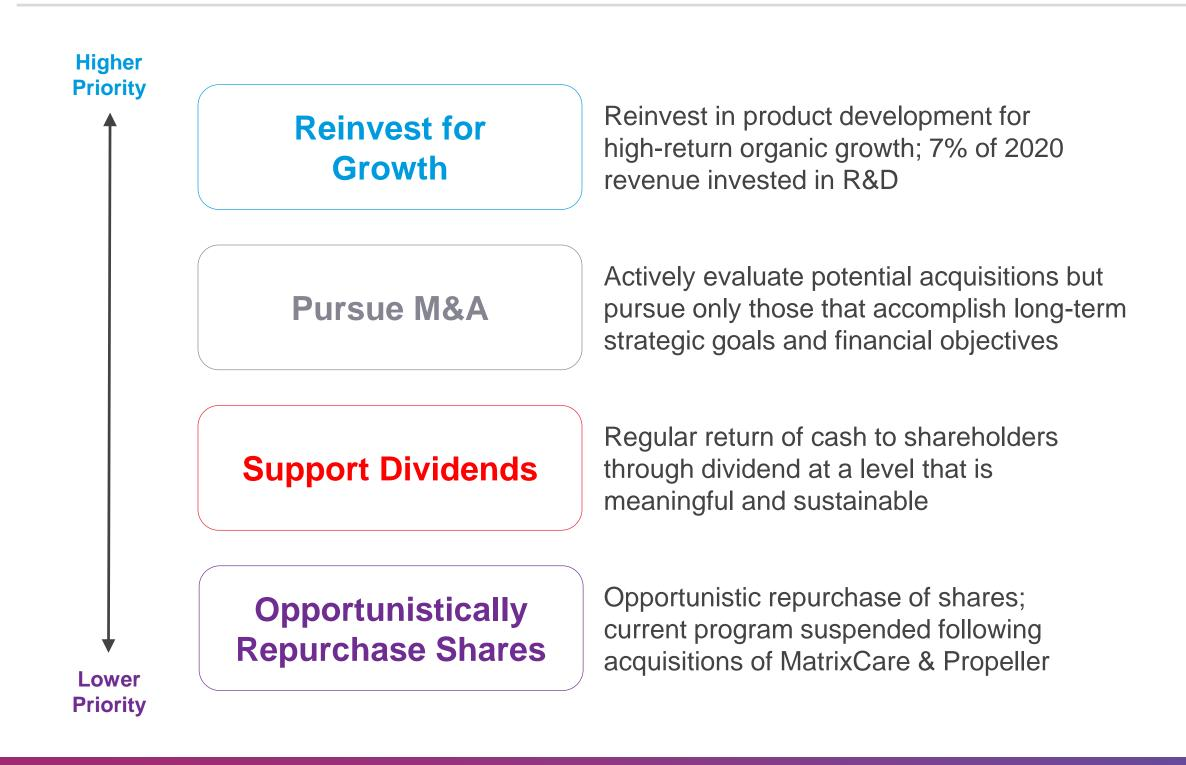


NOTE: See reconciliation to GAAP in Appendix

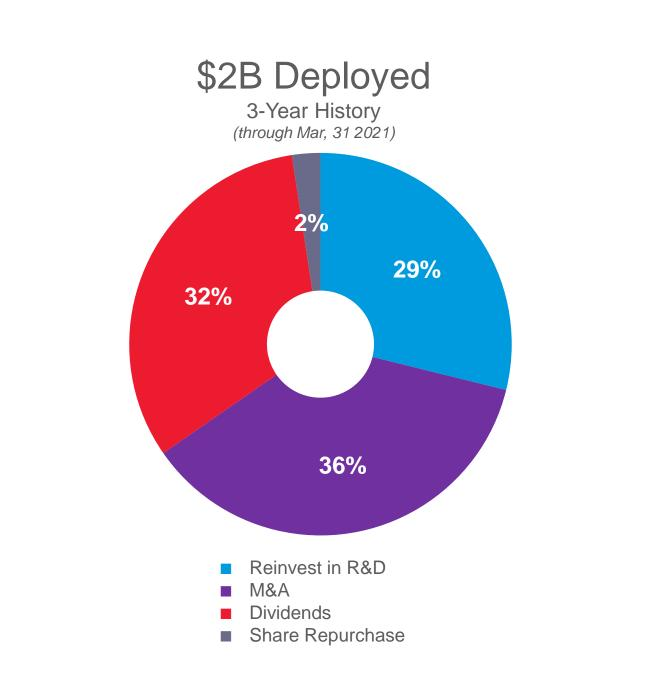
10 © 2021 ResMed | Q3 2021 Earnings Presentation – Apr 29, 2021



Capital allocation overview



Disciplined focus on ROIC and delivering total return







Driving long-term shareholder value



Growth & Innovation

- Global leader in digital health for sleep and respiratory care
- Long-term growth opportunities
- 8,100+ patents and designs
- ~7-8% of revenue invested in R&D



Market Dynamics

- Underpenetrated markets in sleep and COPD
- Healthcare costs continue to increase •
- Focus on improving patient outcomes
- Value-based technology solutions

ResMed is the global leader in connected & digital health



Financial Results

- Historical revenue and profit growth
- Recurring revenue ٠
- Operating excellence program
- Strong track record of disciplined capital deployment



Contact Investor Relations Phone: (858) 836-5971 Email: investorrelations@resmed.com Website: investor.resmed.com

APPENDIX



Reconciliation of non-GAAP financial measures

The measures "non-GAAP gross profit" and "non-GAAP gross margin" excludes amortization expense from acquired intangibles related to cost of sales and are reconciled below:

(Unaudited; \$ in thousands, except for per share amounts)

	Three Months Ended				Nine Months Ended					
		March 31, 2021		March 31, 2020		March 31, 2021		March 31, 2020		
Revenue <i>Add back:</i> Deferred revenue fair value adjustment ^(A) Non-GAAP Revenue	\$ \$	768,767 - 768,767	\$ \$	769,455 - 769,455	\$	2,320,722 	\$	2,186,669 2,102 2,188,771		
GAAP Cost of sales Less: Amortization of acquired intangibles ^(A) Less: Restructuring - cost of sales ^(A)	\$	321,509 (10,924) -	\$	319,793 (12,136) -	\$	972,319 (34,066) (5,232)	\$	918,256 (37,623) -		
Non-GAAP cost of sales	\$	310,585	\$	307,657	\$	933,021	\$	880,633		
GAAP gross profit GAAP gross margin Non-GAAP gross profit	\$ \$	447,258 58.2 % 458,182	\$ \$	449,662 58.4 % 461,798	\$ \$	1,348,403 58.1 % 1,387,701	\$ \$	1,268,413 58.0 % 1,308,138		
Non-GAAP gross margin	Ψ	59.6 %	Ψ	60.0 %	Ψ	59.8 %	Ψ	59.8 %		

(A) ResMed adjusts for the impact of the amortization of acquired intangibles, reserve for disputed tax positions, restructuring expenses, deferred revenue fair value adjustment, litigation settlement expenses, the (gain) loss on equity investments and the fair value impairment of investment from their evaluation of ongoing operations, and believes that investors benefit from adjusting these items to facilitate a more meaningful evaluation of current operating performance.

ResMed believes that non-GAAP diluted earnings per share is an additional measure of performance that investors can use to compare operating results between reporting periods. ResMed uses non-GAAP information internally in planning, forecasting, and evaluating the results of operations in the current period and in comparing it to past periods. ResMed believes this information provides investors better insight when evaluating ResMed's performance from core operations and provides consistent. financial reporting. The use of non-GAAP measures is intended to supplement, and not to replace, the presentation of net income and other GAAP measures. Like all non-GAAP measures, non-GAAP earnings are subject to inherent limitations because they do not include all the expenses that must be included under GAAP.



Reconciliation of non-GAAP financial measures, cont'd

The measure "non-GAAP income from operations" is reconciled with GAAP income from operations below:

(Unaudited; \$ in thousands, except for per share amounts)

	Three Months Ended				Nine Months Ended				
		March 31, 2021	 	March 31, 2020	I	March 31, 2021	March 31, 2020		
GAAP income from operations Amortization of acquired intangibles - cost of sales (4	\$	223,426 10,924	\$	217,500 12,136	\$	662,040 34,066	\$	586,412 37,623	
Amortization of acquired intangibles - operating expenses ^(A)		7,445		8,272		23,377		21,872	
Restructuring - cost of sales (A)		-		-		5,232		-	
Restructuring - operating expenses ^(A)		-		-		8,673		-	
Deferred revenue fair value adjustment (A)		-		-		-		2,102	
Litigation settlement expenses (A)		-		-		-		(600)	
Non-GAAP income from operations	\$	241,795	\$	237,908	\$	733,388	\$	647,409	

(A) ResMed adjusts for the impact of the amortization of acquired intangibles, reserve for disputed tax positions, restructuring expenses, deferred revenue fair value adjustment, litigation settlement expenses, the (gain) loss on equity investments and the fair value impairment of investment from their evaluation of ongoing operations, and believes that investors benefit from adjusting these items to facilitate a more meaningful evaluation of current operating performance.

ResMed believes that non-GAAP diluted earnings per share is an additional measure of performance that investors can use to compare operating results between reporting periods. ResMed uses non-GAAP information internally in planning, forecasting, and evaluating the results of operations in the current period and in comparing it to past periods. ResMed believes this information provides investors better insight when evaluating ResMed's performance from core operations and provides consistent financial reporting. The use of non-GAAP measures is intended to supplement, and not to replace, the presentation of net income and other GAAP measures. Like all non-GAAP measures, non-GAAP earnings are subject to inherent limitations because they do not include all the expenses that must be included under GAAP.



Reconciliation of non-GAAP financial measures, cont'd

The measure "non-GAAP net income" and "non-GAAP diluted earnings per share" are reconciled with GAAP net income and GAAP diluted earnings per share in the table below:

(Unaudited; \$ in thousands, except for per share amounts)

	Three Months Ended					Nine Months Ended				
		March 31, 2021		March 31, 2020		March 31, 2021		March 3 2020		
GAAP net income (loss)	\$	(78,481)	\$	163,137	\$	279,405	\$	443,8		
Amortization of acquired intangibles - cost of sales, net of tax ^(A)		8,395		9,287		26,136		28,7		
Amortization of acquired intangibles - operating expenses, net of tax ^(A)		5,721		6,330		17,936		16,7		
Reserve for disputed tax position ^(A)		254,776		-		254,776				
Restructuring - cost of sales, net of tax ^(A)		-		-		4,663				
Restructuring - operating expenses, net of tax ^(A)		-		-		7,730				
(Gain) loss on equity investments ^(A)		-		-		(8,476)				
Fair value impairment of investment ^(A)		-		9,100		-		9,		
Deferred revenue fair value adjustment, net of tax ^(A)		-		-		-		1,0		
Litigation settlement expenses, net of tax ^(A)		-		-		-		(!		
Non-GAAP net income ^(A)	\$	190,411	\$	187,854	\$	582,170	\$	499,		
GAAP diluted shares outstanding		145,513		145,680		146,394		145,4		
Anti-dilutive shares excluded from GAAP		858		-		-				
Non-GAAP diluted shares outstanding		146,371		145,680		146,394		145,4		
GAAP diluted earnings (loss) per share	\$	(0.54)	\$	1.12	\$	1.91	\$	3		
Non-GAAP diluted earnings per share (A)	\$	1.30	\$	1.29	\$	3.98	\$	3		

(A) ResMed adjusts for the impact of the amortization of acquired intangibles, reserve for disputed tax positions, restructuring expenses, deferred revenue fair value adjustment, litigation settlement expenses, the (gain) loss on equity investments and the fair value impairment of investment from their evaluation of ongoing operations, and believes that investors benefit from adjusting these items to facilitate a more meaningful evaluation of current operating performance.

ResMed believes that non-GAAP diluted earnings per share is an additional measure of performance that investors can use to compare operating results between reporting periods. ResMed uses non-GAAP information internally in planning, forecasting, and evaluating the results of operations in the current period and in comparing it to past periods. ResMed believes this information provides investors better insight when evaluating ResMed's performance from core operations and provides consistent. financial reporting. The use of non-GAAP measures is intended to supplement, and not to replace, the presentation of net income and other GAAP measures. Like all non-GAAP measures, non-GAAP earnings are subject to inherent limitations because they do not include all the expenses that must be included under GAAP.

31, .839 8.765 .723

,100 .610 (528),509 ,490 ,490 3.05 3.43

