

# **2019 Electrical Products Group Conference**

Jim Lico | President & Chief Executive Officer

### Forward-Looking Statements & Non-GAAP Financial Measures

Statements in this presentation that are not strictly historical, statements regarding the Company's anticipated earnings, secular growth trends, business and acquisition opportunities, business strategies, timing of acquisitions and dispositions, anticipated revenue growth, anticipated operating margin expansion, anticipated cash flow, economic conditions, future prospects, and any other statements identified by their use of words like "anticipate." "expect." "believe." "outlook." "quidance." or "will" or other words of similar meaning are "forward-looking" statements within the meaning of the federal securities laws. There are a number of important factors that could cause actual results, developments and business decisions to differ materially from those suggested or indicated by such forward-looking statements and you should not place undue reliance on any such forward-looking statements. These factors include, among other things: deterioration of or instability in the economy, the markets we serve, international trade policies and the financial markets, trade relations with China, contractions or lower growth rates and cyclicality of markets we serve, competition, changes in industry standards and governmental regulations, our ability to successfully identify, consummate, integrate and realize the anticipated value of appropriate acquisitions and successfully complete divestitures and other dispositions, our ability to develop and successfully market new products, software, and services and expand into new markets, the potential for improper conduct by our employees, agents or business partners, contingent liabilities relating to acquisitions and divestitures, impact of changes to tax laws, our compliance with applicable laws and regulations and changes in applicable laws and regulations, risks relating to international economic, political, legal, compliance and business factors, risks relating to potential impairment of goodwill and other intangible assets, currency exchange rates, tax audits and changes in our tax rate and income tax liabilities, the impact of our debt obligations on our operations, litigation and other contingent liabilities including intellectual property and environmental, health and safety matters, our ability to adequately protect our intellectual property rights, risks relating to product, service or software defects, product liability and recalls, risks relating to product manufacturing, our relationships with and the performance of our channel partners, commodity costs and surcharges, our ability to adjust purchases and manufacturing capacity to reflect market conditions, reliance on sole sources of supply, security breaches or other disruptions of our information technology systems, adverse effects of restructuring activities, impact of changes to U.S. GAAP, labor matters, and disruptions relating to manmade and natural disasters. Additional information regarding the factors that may cause actual results to differ materially from these forward-looking statements is available in our SEC filings, including our Annual Report on Form 10-K for the year ended December 31, 2018. These forward-looking statements speak only as of the date of this presentation and Fortive does not assume any obligation to update or revise any forward-looking statement, whether as a result of new information, future events and developments or otherwise.

This presentation contains references to "adjusted diluted net earnings per share (EPS)," "core revenue growth," "core operating margin expansion (core OMX)," "adjusted operating margin," "free cash flow," "free cash flow conversion" and "net earnings excluding the estimated provisional tax reform adjustments", which are, in each case, not presented in accordance with generally accepted accounting principles ("GAAP").


Information required by Regulation G with respect to such non-GAAP financial measures can be found in the "Investors" section our web site, www.fortive.com, under the heading "Financial Information" and subheading "Quarterly Earnings" and "Supplemental Adjusted Financial Data."

The historical non-GAAP financial measures should not be considered in isolation or as a substitute for the GAAP financial measures but should instead be read in conjunction with the corresponding GAAP financial measures.

#### **FORTIVE DIVERSIFIED PORTFOLIO WITH STRONG SECULAR GROWTH TRENDS**

### **Transforming the Portfolio**

- Greater exposure to higher growth end markets / secular drivers
- Reduced cyclicality / greater resilience
- Increasing software offering and capabilities
- Increasing recurring revenue





Software-Enabled Workflows



Connected **Devices & IoT** 



Regulatory Requirements



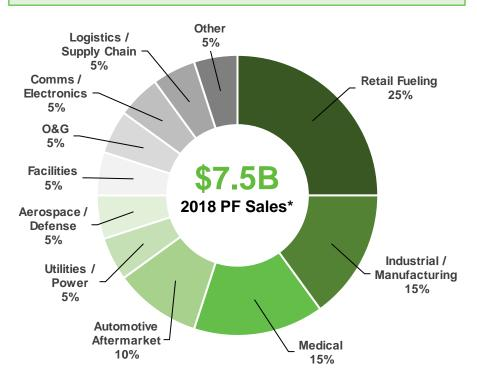
**Digitalization / Increasing Vehicle** Complexity



Productivity. Safety & Security Requirements



#### Sales by End Market\*



\* Assumes full-year contribution of Accruent, ASP and Gordian

Portfolio Well Positioned to Generate Higher, More Resilient Growth

### **Ø FORTIVE**

# POWERING OUR PORTFOLIO TRANSFORMATION

### Inorganic / Strategic M&A

- Use M&A to accelerate organic growth strategy
- Grounded in market work
- Targeting attractive / higher growth market segments
- Consistent, proactive cultivation of targets
- Discipline around process and returns

#### **Organic / Innovation**

- Driven by FBS and continuous improvement mindset
- Grounded in VoC / customer intimacy
- New business models to better serve customer needs
- Enhance ability to generate breakthrough innovations
- Supported by R&D investments of ~6% of sales

#### A Better, Stronger Fortive

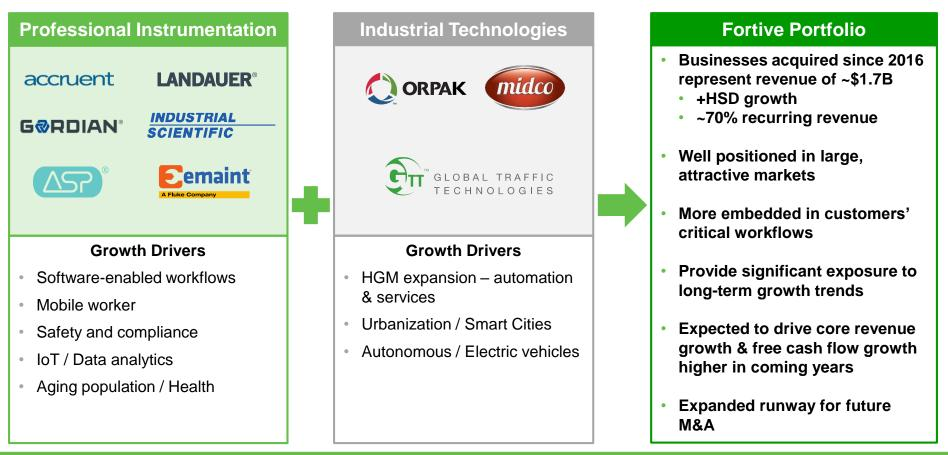


- Enhanced topline growth
  - Lower cyclicality
- Greater FCF / conversion
- Higher returns to shareholders

#### Combination of M&A and Innovation is Fueling the Evolution of our Portfolio

### 🖉 FORTIVE

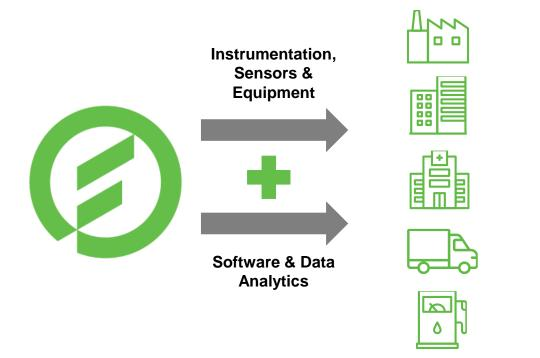
# DRIVING SIGNIFICANT TRANSFORMATION THROUGH M&A



#### Enhancing Portfolio Growth, Reducing Cyclicality, and Driving Digital Strategy

### FORTIVE'S DIGITAL STRATEGY

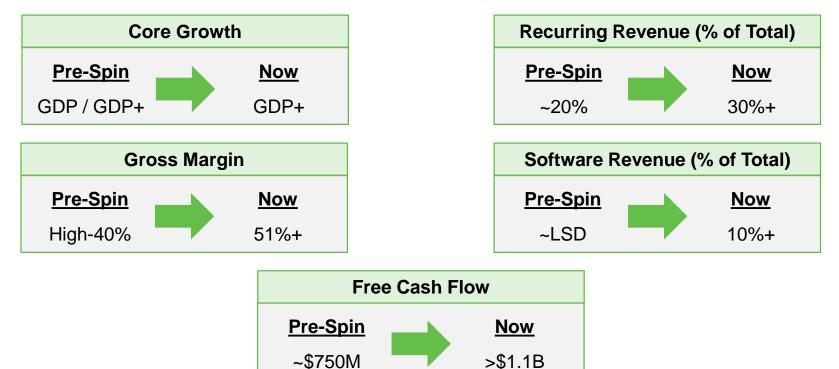
Provide integrated hardware and software offerings that enable connected workflow solutions and address the essential safety, quality, and productivity requirements of our customers



- Advantaged positions and brand loyalty in verticals we know well
- Leverage large installed base
- Address applications where value of connected workflow solutions is high
- Leverage customer intimacy to identify high priority pain points
- Differentiated solutions and business models
- Strategic opportunities with clear runway for both M&A and continued innovation

# ACCELERATING FORTIVE'S FINANCIAL EVOLUTION

Combination of M&A, Organic Strategy, and FBS has Driven the Evolution of Fortive's Financial Profile Since the Spin in Mid-2016



Delivering Higher Growth and Expanding Margins with a More Resilient Portfolio

**FORTIVE** 

# PORTFOLIO TRANSFORMATION IS MAKING FORTIVE STRONGER





#### Higher Growth, More Resilient Portfolio Drives Increased Compounding

